County of Woodbury


lowa

Comprehensive Annual

Financial Report

Year Ended

June 30, 2007



Introduction

CONTENTS

INTRODUCTION SECTION

	Page
Table of Contents	1-2
Transmittal Letter	3 – 9
GFOA Certificate of Achievement	10
Vision Statement	11
County Officials	12 – 13
Organization Chart	14

FINANCIAL SECTION

Independent Auditor's Report	15 – 16
 MANAGEMENT DISCUSSION AND ANALYSIS (required supplementary information) BASIC FINANCIAL STATEMENTS Government-Wide Financial Statements 	17 – 25
Statement of Net Assets Statement of Activities Fund Financial Statements Governmental Fund Financial Statements	26 27 - 28
Balance Sheet	29 - 30
Reconciliation of the Balance Sheet of Governmental Funds to the Statement of Net Assets Statement of Revenues, Evenenditures, and Changes in Fund Balances	31 32 33
Statement of Revenues, Expenditures, and Changes in Fund Balances Reconciliation of the Statement of Revenues, Expenditures, and Changes	
in Fund Balances of Government Funds to the Statement of Activities Proprietary Fund Financial Statements	34
Governmental Activities – Internal Service Fund Statement of Revenues, Expenses, and Changes in Net Assets	35
Governmental Activities – Internal Service Fund Statement of Cash Flows – Governmental Activities – Internal Service Fund	36 37
Component Unit Financial Statements Statement of Net Assets Statement of Activities Fiduciary Fund Financial Statements	38 39
Statement of Fiduciary Assets and Liabilities – Agency Funds Notes to Financial Statements	40 41 – 52
C. REQUIRED SUPPLEMENTARY INFORMATION OTHER THAN MD&A Schedule of Revenues, Expenditures, and Changes in Fund Balance, Budget and Actual, All Governmental Funds	53 – 54
D. SUPPLEMENTARY INFORMATION Governmental Nonmajor Funds	
Combining Balance Sheet Combining Statement of Revenues, Expenditures and Changes in Fund Balance Agency Funds	55 – 58 59 – 62
Combining Statement of Fiduciary Assets and Liabilities Combining Statement of Changes in Assets and Liabilities – Agency Funds	63 – 67 68 – 75
Schedule of Revenues By Source and Expenditures By Function – All Governmental Funds	76

CONTENTS


STATISTICAL SECTION

Net Assets by Component	77
Changes in Net Assets	78 - 79
Fund Balances, Governmental Funds	80
Changes in Fund Balances, Governmental Funds	81
Assessed and Taxable Value of Taxable Property	82 – 83
Property Tax Rates per \$1,000 Taxable Valuation, All Direct and Overlapping Governments	84 - 89
Principal Property Tax Payers	90
Property Tax Levies and Collections	91 – 92
Ratios of General Bonded Debt Outstanding	93
Legal Debt Margin Information	94 95
Demographic and Economic Statistics	96
Principal Employers	97
Full-time Equivalent County Government Employees by Function	98
Operating Indicators by Function	99
Capital Asset Statistics by Function	100

SINGLE AUDIT SECTION

Office Of The AUDITOR/RECORDER Of Woodbury County PATRICK E GILL

PATRICK F. GILL Auditor/Recorder



Court House – Rooms 103 620 Douglas Sioux City, Iowa 51101

Phone (712) 279-6702 Fax (712) 279-6629

December 15, 2007

Members of the Board of Supervisors and the Citizens of the County of Woodbury, Iowa:

The Comprehensive Annual Financial Report of the County of Woodbury, Iowa, for the year ended June 30, 2007, is hereby submitted. Responsibility for both the accuracy of the data, and the completeness and fairness of the presentation, including all disclosures, rests with the County. To the best of our knowledge and belief, the enclosed data are accurate in all material respects and are reported in a manner that presents fairly the financial position and results of operations of the County. All disclosures necessary to enable the reader to gain an understanding of the County's financial activities have been included.

This comprehensive annual financial report is presented in four (4) sections: introductory, financial, statistical and single audit. The introductory section, which is unaudited, includes this letter of transmittal, the County's organizational chart and a list of the principal elected and appointed officials. The financial section includes the independent auditors' report on the basic financial statements, management's discussion and analysis, the basic financial statements, required supplementary information, and the combining of individual fund statements and schedules. The statistical section, which is unaudited, includes selected financial and demographic information, generally presented on a multi-year basis.

The County is required to undergo an annual single audit in conformity with the provisions of the Single Audit Act of 1984 and the U.S. Office of Management and Budget's Circular A-133, *Audits of States, Local Governments, and Non-Profit Organizations.* Information related to this single audit, including a schedule of expenditures of federal awards, schedule of findings and questioned costs, and the independent auditors' reports on compliance and on internal control over financial reporting and on compliance with requirements applicable to each major program and internal control over compliance, are included in the single audit section of this report.

The County of Woodbury, Iowa, is a municipal corporation governed by an elected fivemember board known as the Board of Supervisors. In addition to the Board of Supervisors, there are four other elected officials, the County Attorney, the County Auditor & Recorder, the County Sheriff, and the County Treasurer. The County provides a full range of services. These services include law enforcement, health and social services, parks and cultural activities, planning and zoning, construction and maintenance of secondary roads, education and general administrative services. As required by U.S. generally accepted accounting principles, these financial statements present the County of Woodbury, Iowa, (the primary government) and its component units. Component units are legally separate entities for which the primary government is financially accountable. The County has one discretely presented component unit, Siouxland District Health.

This report includes all the funds of the County. Included in the Public Safety and Legal Services function are the expenses of the offices of the County Attorney, the County Sheriff, the Medical Examiner and Emergency Services. Included in the Physical Health and Social Services function are Siouxland District Health Department, General Relief Department, the Department of Human Services and Veterans Affairs Department. Included in the County Environment and Education function are the expenses of the Woodbury County Conservation Commission, Planning and Zoning Department, Soil Conservation and Weed Eradication. Included in the Roads and Transportation function are the expenses of the Secondary Roads Division. Included in the Government, Motor Vehicle Department, the Elections Department and included in the Administration and Nonprogram functions are the expenses for the County Treasurer's Tax Division, the Auditor's Department, the Human Resources Department, the Communications Center and the Woodbury County Information and Communication Commission.

Blended component units, although legally separate entities, are, in substance, part of the primary government's operations and are included as part of the primary government. The County reports eleven drainage districts as blended component units. Discretely presented component units are reported in a separate column in the combined financial statements to emphasize that they are legally separate from the primary government and to differentiate their financial position, results of operations and cash flows from those of the primary government.

Economic Condition and Outlook

Location and Population: The County of Woodbury, Iowa, is located in northwest Iowa bounded on the west by the Missouri River which also serves as the boundary and a point of intersection for three states, Iowa, Nebraska, and South Dakota. Woodbury County borders Plymouth and Cherokee Counties to the north, Ida County to the east and Monona County to the south. The County of Woodbury's, U.S. Census Bureau's July 1, 2006 estimated population was 102,972.

Employment Data: The County of Woodbury, Iowa, had a 3.7% unemployment rate and 53,000 employed as of October 2007.

Major Projects and Developments: There have been a significant number of projects and events that have occurred from 1998 through 2007 that have affected the economic outlook for the County of Woodbury, Iowa:

Education: On August 11, 1998, the residents of the County of Woodbury, lowa, passed a *schools infrastructure local option sales and service tax* that provides local school districts with over \$10,000,000 of funds annually through

September 30, 2008 to build new and repair existing infrastructure. This tax was re-approved by Woodbury County Voters in August of 2005 to extend through 2018.

In the Sioux City Community School District, construction of two new middle schools was completed in 2001 and 2003 and extensive renovation of another was completed in 2002. Construction of an elementary school to replace the oldest active school building in Iowa is now complete and opened in the fall of last year.

The Sergeant Bluff/Luton Community School District has experienced phenomenal growth and continues to keep pace with its building needs.

There are two, liberal arts schools, Briar Cliff University and Morningside College and a Community College, Western Iowa Tech. located in Sioux City.

In March of 2005, the voters of the Western Iowa Tech Community College Area XII District approved a instructional equipment levy for ten years.

Retail/Service: Retail activity in the County of Woodbury continues to be strong and Sioux City continues to establish itself as a regional retail center. The Southern Hills Mall, containing 750,000 square feet of retail space has been an established regional shopping center for the last twenty years. Recently, the Lakeport Commons and Sunnybrook Plaza developments have added an additional 1.1 million square feet of adjacent retail space. Nearby, the Singing Hills development area features banking, auto dealerships, additional retail outlets and restaurants.

Frontier Airlines recently began offering service from Sioux Gateway Airport giving flyers an additional choice along with Northwest Airlines for flights out of and into Sioux City. Northwest Airlines added 300 jobs by opening a Northwest Airlines Reservation Center in the former JC Penney's Building.

Development in the central business district, along Hamilton Boulevard and Floyd Boulevard, in the stockyards district and along the Missouri Riverfront continues at an aggressive rate, featuring hotel renovations and construction and the opening of several new restaurants and entertainment venues.

The City of Sergeant Bluff is a vibrant community bordering southern Sioux City and is experiencing rapid growth in both retail and residential areas.

Industrial and Business Parks: There are several industrial and business parks in the tri-state area that continue to see growth and new ones are being developed.

The Airport Business Park saw Qwest open a sales and service call center in the Expedition Business Center. North Sioux City and Dakota Dunes in South Dakota continue to add to their industrial and business parks to further enhance the economic vitality of the tri-state area.

Total Market Valuation: An important economic indicator is the trend of market valuations. The assessed value of real property in the County of Woodbury, Iowa, grew from \$3,526,276,526 in fiscal year 1997-98 to \$4,799,207,557 in fiscal year 2006-2007. That represents a growth of 36% over the ten-year period.

Transportation: A major four-lane limited access by-pass connects U.S. Highway 75 and U.S. Highway 20. It provides a four-lane artery from the northeast corner of Sioux City proceeding south, intersecting with U.S. 20, continuing south and looping around to the west and intersecting with Interstate 29 and continuing across the Missouri River into Nebraska. This route opens a huge area for further development. Woodbury County continues to push for the improvement of U.S. 20 to a four lane highway and U.S. 60 continues to see major improvements that will provide an efficient transportation route to the Twin Cities of Minnesota.

Conclusion: Overall, the economic indicators for the County of Woodbury, Iowa, appear to be strong. Building and construction activity are expected to remain high and the employment picture also remains bright. Economic development efforts continue to focus on the diversification of the local economy while taking advantage of its tri-state location along the Missouri River.

Major Initiatives

The Last Five Years: The County has completed several major projects in the last five years. Recent Courthouse projects include a major reconstruction effort to repair foundation walls in the lower level of the Courthouse, the replacement of the Courthouse freight elevator, the eighth floor was returned to a meeting room, restoration of the courtrooms and the Board of Supervisors meeting room and the installation of a new roof. The County Jail Facility was recently altered to implement a variance that increased its capacity and will save the county substantial transportation costs. The County continues to maintain and improve a website to provide access to users and to educate the public about services offered.

For the Future: In order to be proactive in the area of economic development, the County has established an economic development department and continues to develop a comprehensive plan to assure responsible growth in the rural area of the County.

The Board of Supervisors and Sheriff continue to monitor the county jail. They have been successful in identifying and implementing efforts to reduce the pressure on the jail in the short-term and continue planning a long-term solution.

Financial Information

Management of the County is responsible for establishing and maintaining an internal control structure designed to ensure that the assets of the government are protected from loss, theft or misuse and to ensure that adequate accounting data are compiled to allow for the preparation of financial statements in conformity with U.S. generally accepted accounting principles. The internal control structure is designed to provide reasonable, but not absolute, assurance that: (1) the cost of a control should not exceed the benefits likely to be derived; and (2) the valuation of costs and benefits requires estimates and judgments by management.

Single Audit: As a recipient of federal, state and local financial assistance, the County is also responsible for ensuring that adequate internal control structures are in place to ensure and document compliance with applicable laws and regulations related to these programs. This internal control structure is subject to periodic evaluation by management of the County.

As part of the County's single audit, described earlier, tests were made to determine the adequacy of the internal control structure, including those related to federal awards, as well as to determine that the County has complied with applicable laws and regulations.

Budgeting Controls: In addition, the County maintains extensive budgetary controls. The objective of these controls is to ensure compliance with legal provisions embodied in the annual appropriated budget approved by the County Board of Supervisors. Activities of the general fund, special revenue funds, capital projects fund, and the debt service fund are included in the annual appropriated budget. The level of budgetary control (that is, the level at which expenditures cannot legally exceed the appropriated amount) is at the total program service area level. The County also maintains budgetary control beyond the State required program service area level at the major object of expenditure basis within each County department.

Management's Discussion and Analysis: GAAP requires that management provide a narrative introduction, overview, and analysis to accompany the basic financial statements in the form of Management's Discussion and Analysis (MD&A). This letter of transmittal is designed to complement MD&A and should be read in conjunction with it. Woodbury County's MD&A can be found immediately following the report of the independent auditors.

General Fund Balance: The unreserved fund balance of the general fund at the end of the 2006-2007 fiscal year balance of the general fund is \$6,269,908. The unreserved fund provides the County with a fund balance that meets cash flow needs prior to the collection of property taxes and significantly reduces the likelihood of the County entering the short-term debt market to pay for current operating expenditures. The amount of the unreserved fund balance of the general fund meets the criteria of the County Auditor's office's minimum requirement.

Debt Administration: On June 30, 2007, the County had four general obligation debt issues outstanding. The County issued \$800,000 in capital loan notes in 2002, 2003, 2004 and 2006 for capital projects. The balance at fiscal year end was \$400,000 for the 2002 note, \$160,000 for the 2003 note, \$480,000 for the 2004 note and \$640,000 for the 2006 note. Property tax dollars are being used to fund these expenditures.

The County maintains an "A" rating from Standard & Poor's and an "A" rating from Moody's for general obligation debt.

Under state statutes, the County's general obligation bond issuances are subject to a legal limitation based on 5% of its gross assessed valuation. As of June 30, 2007, the County's general obligation indebtedness of \$1,680,000 was well below the legal limit of \$239,960,378 and debt per capita equaled \$16.31.

Cash Management: Cash temporarily idle during the year was invested in demand deposits, certificates of deposit, obligations of the U.S. Treasury, and obligations

guaranteed by the United States or its agencies. The average yield on investments was 5.04%. The County earned interest revenue in governmental funds of \$1,337,172 on all investments for the year ended June 30, 2007.

The County's investment policy is to minimize credit and market risks while maintaining a competitive yield on its portfolio. Accordingly, deposits were insured by federal depository insurance or covered by the state's sinking fund. The majority of County investments during the year ended at June 30, 2007, are classified in the category of lowest risk as defined by the Governmental Accounting Standards Board.

Risk Management: The County's liability, property and worker's compensation claims, insurance and administration program is accounted for in the Internal Service Fund. The program involves risk control techniques and provides to meet loss situations, which do occur, using a blend of internal and external resources. A claims retention program in which an assumption of appropriate deductibles is made represents internal funding of losses. During the fiscal year 2007, the deductible for each liability and property claim was \$250,000 and for each worker compensation claim was \$250,000. External funding involves the purchase of insurance to finance those losses which the County cannot comfortably retain itself. Individual claims in excess of the deductible are insured up to \$9,750,000 for liability, replacement costs up to \$64,118,592 for property, and statutory amounts for worker's compensation. The goals of the current risk management program are to lower long-term costs and to reduce dependence on the insurance market, which lessens the effect of annual rate increases and/or capacity crunches.

Other Information

Independent Audit: State statutes require an annual audit by the Auditor of the State or by a certified public accountant. The County has complied with this requirement by contract with Williams & Company, P.C. to provide an independent audit. In addition to meeting the requirements set forth in state statutes, the audit was also designed to meet the requirements of the federal Single Audit Act and the related U.S. Office of Management and Budget's Circular A-133. The auditors' report on the basic financial statements, the required supplementary information, and the combining and individual fund statements and schedules is included in the financial section of this report. The independent auditors concluded, based upon the audit, that there was a reasonable basis for rendering an unqualified opinion that the basic financial statements for the fiscal year ended June 30, 2007, are fairly presented in conformity with U.S. generally accepted accounting principles. The auditors' reports related specifically to the Single Audit are included in the Single Audit section.

Awards: The Government Finance Officers Association (GFOA) awarded a Certificate of Achievement for Excellence in Financial Reporting to the County of Woodbury, Iowa, for its comprehensive annual financial report (CAFR) for the fiscal year ended June 30, 2006. This was the seventh year that the government has received this prestigious award. In order to be awarded a Certificate of Achievement, the government published an easily readable and efficiently organized CAFR. This report satisfied both the U.S. GAAP and applicable legal requirements.

A Certificate of Achievement is valid for a period of one year only. We believe that our current CAFR continues to meet the Certificate of Achievement Program's requirements and we are submitting it to the GFOA to determine its eligibility for another certificate.

Acknowledgements: The preparation of the Comprehensive Annual Financial Report was made possible by the dedicated services of the Auditor's office staff. We would like to express our appreciation to all members of our staff who assisted and contributed to the preparation of this report. Appreciation is also expressed for the excellent assistance received from our independent accountants, Williams & Company, P.C. We would also like to thank the Board of Supervisors of the County of Woodbury, Iowa, for their interest and support in planning and conducting the financial operations of the County in a responsible and progressive manner.

Respectfully submitted,

atuch J. Dill

Patrick F. Gill Auditor and Recorder, County of Woodbury, Iowa

enna Ruther

Dennis D. Butler Budget/Tax Analyst County of Woodbury, Iowa

Certificate of Achievement for Excellence in Financial Reporting

Presented to

County of Woodbury Iowa

For its Comprehensive Annual Financial Report for the Fiscal Year Ended June 30, 2006

A Certificate of Achievement for Excellence in Financial Reporting is presented by the Government Finance Officers Association of the United States and Canada to government units and public employee retirement systems whose comprehensive annual financial reports (CAFRs) achieve the highest standards in government accounting and financial reporting.

Como How

President

huy R. Ener

Executive Director



VISION STATEMENT

WOODBURY COUNTY WILL BE A LEADER IN PROVIDING CUSTOMER-FRIENDLY SERVICE THROUGH INNOVATIVE TECHNOLOGY, CONTINUOUS PROCESS IMPROVEMENT AND COLLABORATIVE EFFORTS IN THE TRI-STATE AREA

SCHEDULE OF COUNTY OFFICIALS

July 1, 2007

Elected Officials

Board Chairman Board Member Board Member Board Member Board Member

County Attorney County Auditor/Recorder County Sheriff County Treasurer

Appointed Officials

Board Administrative Coordinator Building Services Superintendent Economic Development Director Emergency Management Director Engineer, County Human Resources Director Juvenile Detention Director Social Services Coordinator/Grants Writer Veteran Affairs Director Zoning Administrator

Conservation Assessor (County) Library (County) Fair (County) Sanitary Landfill Siouxland District Health 3rd District 2nd District 4th District 5th District 1st District

Douglas L. Walish G.R. Batcheller Mark Monson Larry D. Clausen George W. Boykin

Patrick PJ Jennings Patrick F. Gill Glenn Parrett Robert "Bob" Knowler

Karen James Mark Elgert Rob Marqusee Gary Brown Richard Storm John D. Pellersels Mark Olsen Patty Erickson-Puttmann John Priestley John Pylelo

Other Departments & Satellite Group

Rick Schneider Kathy Sands Donna Chapman David Amick Nancy Countryman Fran Sadden

Term Expires

- December 31, 2010 December 31, 2008 December 31, 2008 December 31, 2008 December 31, 2010
- December 31, 2010 December 31, 2008 December 31, 2008 December 31, 2010

Date of Appointment

June 1, 2000 October 23, 1995 March 21, 2005 April 27, 1987 August 1, 1994 September 23, 1996 March 1, 1988 November 20, 1989 December 14, 1992 July 1, 2003

BOARDS AND COMMISSIONS

Woodbury County, Iowa

ADMINISTRATIVE BOARDS/COMMISSIONS

Board of Library Trustees

Conservation

E-911 Board

Loess Hills Alliance Board of Directors

Siouxland District Board of Health

Veteran Affairs

Woodbury County Information and Communications Commission

Woodbury County Fair Board

Woodbury County Solid Waste Area Agency (Sanitary Landfill)

ADVISORY BOARDS/COMMISSIONS

Compensation Commission Service Area Advisory Board Mentally III Planning Committee Mentally Retarded Planning Committee Zoning Commission

QUASI-JUDICIAL BOARDS/COMMISSIONS

Board of Adjustment

Civil Service Commission

County Board of Review

OTHER

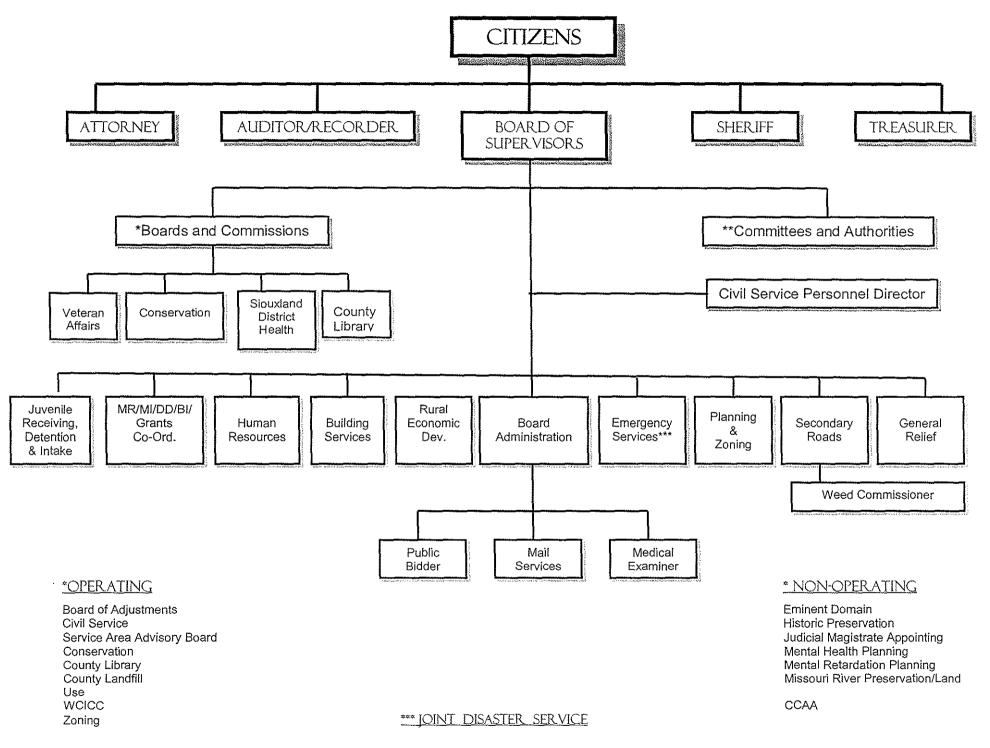
Commission to Assess Damages

Judicial Magistrate Nomination Commission

Loess Hills Alliance

Loess Hills Development & Conservation Authority

Community Action Agency of Siouxland



Financial Section



Suite 700 Terra Centre 600 Fourth Street P.O. Box 298 Sioux City, IA 51102-0298 Phone (712) 252-5337

INDEPENDENT AUDITORS' REPORT

Board of Supervisors Woodbury County, Iowa

We have audited the accompanying financial statements of the governmental activities, each major fund, the aggregate remaining fund information and the discretely presented component unit of WOODBURY COUNTY, IOWA (the County) as of and for the year ended June 30, 2007, which collectively comprise the County's basic financial statements as listed in the table of contents. These financial statements are the responsibility of the management of the County. Our responsibility is to express opinions on these financial statements based on our audit.

We conducted our audit in accordance with U.S. generally accepted auditing standards and the standards applicable to financial audits contained in *Government Auditing Standards* issued by the Comptroller General of the United States. Those standards require that we plan and perform the audit to obtain reasonable assurance about whether the financial statements are free from material misstatement. An audit includes examining, on a test basis, evidence supporting the amounts and disclosures in the financial statements. An audit also includes assessing the accounting principles used and significant estimates made by management, as well as evaluating the overall financial statement presentation. We believe that our audit provides a reasonable basis for our opinions.

In our opinion, the financial statements referred to above present fairly, in all material respects, the respective financial position of the governmental activities, each major fund, the aggregate remaining fund information and the component unit of Woodbury County, Iowa as of June 30, 2007, and the respective changes in financial position and cash flows, where applicable, thereof for the year then ended, in conformity with U.S. generally accepted accounting principles.

The management's discussion and analysis and budgetary comparison information are not required parts of the basic financial statements but are supplementary information required by the Government Accounting Standards Board. We have applied certain limited procedures, which consisted principally of inquiries of management regarding methods of measurement and presentation of the required supplementary information. However, we did not audit the information and express no opinion on it.

In accordance with *Government Auditing Standards*, we have also issued a report dated December 18, 2007 on our consideration of Woodbury County, Iowa's internal control over financial reporting and our tests of its compliance with certain provisions of laws, regulations, contracts and grant agreements and other matters. The purpose of that report is to describe the scope of our testing of internal control over financial reporting and compliance and the results of that testing and not to provide an opinion on the internal control over financial reporting or on compliance. That report is an integral part of an audit performed in accordance with *Government Auditing Standards* and should be considered in assessing the results of our audit.

Our audit was conducted for the purpose of forming opinions on the financial statements that collectively comprise the County's basic financial statements. We previously audited, in accordance with the standards referred to in the second paragraph of this report, the financial statements for the three years ended June 30, 2006 (which are not presented herein) and expressed unqualified opinions on those

financial statements. The accompanying Introductory Section and Statistical Information is presented for purposes of additional analysis and is not a required part of the financial statements of Woodbury County Iowa. Such information has not been subjected to the auditing procedures applied in the audit of the basic financial statements and, accordingly, we express no opinion on it.

The accompanying other supplementary information, and the Schedule of Expenditures of Federal Awards which is presented for purposes of additional analysis as required by U.S. Office of Management and Budget Circular A-133, *Audits of States, Local Governments, and Non-Profit Organizations,* are presented for purposes of additional analysis and are not a required part of the basic financial statements. Such information has been subjected to the auditing procedures applied in the audit of the basic financial statements and, in our opinion, are fairly stated, in all material respects, in relation to the basic financial statements taken as a whole.

Williams + Company, P.C.

Sioux City, Iowa December 18, 2007

Management's Discussion and Analysis

As management of the County of Woodbury, Iowa, (the County) we offer readers of the County's financial statements this narrative overview and analysis of the financial activities of the County for the fiscal year ended June 30, 2007. We encourage readers to consider the information presented here in conjunction with additional information that we have furnished in our letter of transmittal, which can be found on pages 3-9 of this report.

Financial Highlights

- The assets of the County exceeded its liabilities at the close of the most recent fiscal year by \$82,342,405 (*net assets*). Of this amount, \$16,111,451 (*unrestricted net assets*) may be used to meet the County's ongoing obligations to citizens and creditors.
- The County's total net assets increased by \$6,290,568. The largest factor in the increase in fund balance was the amount by which capital outlays exceeded depreciation in the current period. In fiscal year 2007 that amount was \$6,276,734.
- As of the close of the current fiscal year, the County's governmental funds reported combined ending fund balances of \$15,191,381, an increase of \$43,828 in comparison with the prior year. Approximately 88% of this total amount, \$13,412,383, is available for spending at the County's discretion (*unreserved fund balance*).
- At the end of the current fiscal year, unreserved fund balance for the general fund was \$6,269,908, or 26% of total general fund expenditures.
- The County's total debt decreased by \$560,000 (25%) during the current fiscal year. The key factor in this decrease was that no new debt was issued and the current debt was paid down.

Overview of the Financial Statements

This discussion and analysis is intended to serve as an introduction to the County's basic financial statements. The County's basic financial statements comprise three components: 1) government-wide financial statements, 2) fund financial statements, and 3) notes to the financial statements. This report also contains other supplementary information in addition to the basic financial statements themselves.

Government-wide financial statements. The *government-wide financial statements* are designed to provide readers with a broad overview of the County finances, in a manner similar to a private-sector business.

The *statement of net assets* presents information on all of the County's assets and liabilities, with the difference between the two reported as *net assets*. Over time, increases or decreases in net assets may serve as a useful indicator of whether the financial position of the County is improving or deteriorating.

The *statement of activities* presents information showing how the County's net assets changed during the most recent fiscal year. All changes in net assets are reported as soon as the underlying event giving rise to the change occurs, *regardless of the timing*

of related cash flows. Thus, revenues and expenses are reported in this statement for some items that will only result in cash flows in future fiscal periods (e.g., uncollected taxes and earned but unused vacation leave).

The government-wide financial statements distinguish functions of the County that are principally supported by taxes and intergovernmental revenues (*governmental activities*) from other functions that are intended to recover all or a significant portion of their costs through users fees and charges (*business-type activities*). The governmental activities of the County include law enforcement, health and social services, parks and cultural activities, planning and zoning, construction and maintenance of secondary roads, education and general administrative services. The County has no business type activities.

The government-wide financial statements include not only the County itself (known as the *primary government*), but also a legally separate health organization for which the County is financially accountable. Financial information for this component unit is reported separately from the financial information presented for the primary government itself.

The government-wide financial statements can be found on pages 26-28 of this report.

Fund financial statements. A *fund* is a grouping of related accounts that is used to maintain control over resources that have been segregated for specific activities or objectives. The County, like other state and local governments, uses fund accounting to ensure and demonstrate compliance with finance-related legal requirements. All of the funds of the County can be divided into three categories: governmental funds, proprietary funds, and fiduciary funds.

Governmental funds. Governmental funds are used to account for essentially the same functions reported as *governmental activities* in the government-wide financial statements. However, unlike the government-wide financial statements, governmental fund financial statements focus on *near-term inflows and outflows of spendable resources*, as well as on *balances of spendable resources* available at the end of the fiscal year. Such information may be useful in *evaluating* a government's near-term financing requirements.

Because the focus of governmental funds is narrower than that of the government-wide financial statements, it is useful to compare the information presented for *governmental funds* with similar information presented for *governmental activities* in the government-wide financial statements. By doing so, readers may better understand the long-term impact of the County's near-term financial decisions. Both the governmental fund balance sheet and the governmental fund statement of revenues, expenditures, and changes in fund balances provide a reconciliation to facilitate this comparison between *governmental funds* and *governmental activities*.

The County maintains twenty-three individual governmental funds. Information is presented separately in the governmental fund balance sheet and in the governmental fund statement of revenues, expenditures, and changes in fund balances for the general fund, mental services fund, rural services fund, secondary roads fund, and the debt service fund, all of which are considered to be major funds. Data from the other eighteen governmental funds are combined into a single, aggregated presentation.

Individual fund data for each of these nonmajor governmental funds is provided in the form of *combining statements* elsewhere in this report.

The County adopts an annual appropriated budget for its general fund. A budgetary comparison statement has been provided for the general fund to demonstrate compliance with this budget.

The basic governmental fund financial statements can be found on pages 29-33 of this report.

Proprietary funds. The County maintains one proprietary fund. Internal service funds are an accounting device used to accumulate and allocate costs internally among the County's various functions. The County uses an internal service fund to account for its self-insured health, general liability, and workers compensation insurance funds. Because these services predominantly benefit governmental rather than business-type functions, they have been included within *governmental activities* in the government-wide financial statements.

The basic proprietary fund financial statements can be found on pages 35-37 of this report.

Fiduciary funds. Fiduciary funds are used to account for resources held in an agency or custodial capacity for others. Fiduciary funds are *not* reflected in the government-wide financial statement because the resources of those funds are *not* available to support the County's own programs. The accounting used for these fiduciary funds is concentrated on the net assets of the funds due to their agency nature.

The basic fiduciary fund financial statement can be found on page 40 of this report.

Component unit. As discussed earlier, Siouxland District Health is a component unit of the County. The basic component unit financial statements can be found on pages 38-39 of this report.

Notes to the financial statements. The notes provide additional information that is essential to a full understanding of the data provided in the government-wide and fund financial statements. The notes to the financial statements can be found on pages 41-52 of this report.

Other information. In addition to the basic financial statements and accompanying notes, this report also presents certain required supplementary information concerning the County's actual results in comparison to their original and amended budgets. Required supplementary information can be found on pages 53-54 of this report.

The combining statements referred to earlier in connection with nonmajor governmental funds are presented immediately following the required supplementary information. Combining and individual fund statements and schedules can be found on pages 55-75 of this report.

Government-wide Financial Analysis

As noted earlier, net assets may serve over time as a useful indicator of a County's financial position. In the case of the County, assets exceeded liabilities by \$82,342,405 at the close of the most recent fiscal year.

By far the largest portion of the County's net assets (80%) reflects its investment in capital assets (e.g., land, buildings, infrastructure, and equipment), less any related debt used to acquire those assets that is still outstanding. The County uses these capital assets to provide services to citizens; consequently, these assets are not available for future spending. Although the County's investment in its capital assets is reported net of related debt, it should be noted that the resources needed to repay this debt must be provided from other sources, since the capital assets themselves cannot be used to liquidate these liabilities.

	200	<u>07</u>	<u>200</u>	<u>)6</u>
	Governmental	Component	Governmental	Component
	Activities	Unit	Activities	Unit
Current and other assets	\$46,460,671	\$1,418,575	\$ 45,339,567	\$ 1,047,214
Capital assets	67,655,868	641,602	61,387,770	694,597
Total Assets	114,116,539	2,060,177	106,727,337	1,741,811
Long-term liabilities outstanding	1,120,000	-	1,680,000	
Other liabilities	30,654,134	330,147	28,995,500	266,392
Total liabilities	31,774,134	330,147	30,675,500	266,392
Net assets:				
Invested in capital assets, net of related debt	65,975,868	641,602	59,147,770	-
Restricted	255,086	29,875	237,878	19,875
Unrestricted	16,111,451	1,058,553	16,666,189	1,455,544
Total net assets	\$82,342,405	\$1,730,030	76,051,837	\$ 1,475,419

County of Woodbury, Iowa, Net Assets

An insignificant portion of the County's net assets represents resources that are subject to external restrictions on how they may be used. The remaining balance of *unrestricted net assets* (\$16,111,451) may be used to meet the County's ongoing obligations to citizens and creditors.

At the end of the current fiscal year, the County is able to report positive balances in all three categories of net assets, both for the County as a whole, as well as for its separate governmental and component unit activities.

The County's net assets increased by \$6,290,568 during the current year. This increase is attributable to the operations of the activities of the County. The component unit net assets increased by \$254,611.

Governmental activities. Governmental activities increased the County's net assets by \$6,290,568. Key elements of this increase are as follows:

County of Woodbury, Iowa, Change in Net Assets

	200	2007		<u>)6</u>
	Governmental	Component	Governmental	Component
	Activities	Unit	Activities	Unit
Revenue:	-			
Program revenues:				
Charges for services	\$ 3,191,405	\$ 431,376	\$ 3,640,794	\$ 512,887
Operating grants and contributions	13,842,190	4,869,970	12,765,521	4,490,759
Capital grants and contributions	7,174,203		2,173,052	
General revenues:				
Property taxes	23,490,312		22,104,007	
Interest and penalties on taxes	581,589		352,502	
Other taxes	2,528,617		2,186,567	
State tax credits	846,949		836,919	
Unrestricted intergovernmental revenues	28,905		27,363	
Unrestricted investment earnings	1,337,192		955,395	
Other	224,170		224,610	
Total revenues	53,245,512	5,301,346	45,266,730_	5,003,646
Expenses:				
Public safety and legal services	11,591,421		10,559,183	
Physical health and social services	4,531,985	5,046,735	3,937,820	4,986,925
Mental health	11,478,487	010 (01, 00	9,751,972	
County environment and education	2,035,279		1,935,035	
Roads and transportation	8,875,077		7,147,147	
Government services to residents	2,003,211		1,714,461	
Administration	6,052,674		6,081,890	
Non-program	52,755		25,417	
Unallocated Depreciation expense	254,629		249,616	
Interest on long-term debt	79,426		69,166	
Total Expenses	46,954,944	5,046,735	41,471,707	4,986,925
Increase in net assets	6,290,568	254,611	3,795,023	16,721
Net assets - beginning, as restated	76,051,837	1,475,419	72,256,814	1,458,698
Net assets - ending	\$ 82,342,405	\$1,730,030	\$ 76,051,837	\$ 1,475,419

- Capital grants for governmental activities increased by \$5,001,151. This was the result of a significant increase in the Farm to Market activity for fiscal year 2007 of approximately \$5,800,000. This increase was partially offset by a decrease in the HAVA grant funds. In the prior fiscal year the County received over \$500,000 for the purchase of voting equipment. There was no such funding in fiscal year 2007.
- Taxes increased by \$1,386,305 as a result of an increase in the general supplemental, rural services, and debt service tax levies as budgeted.

For the most part, increases in expenses closely paralleled inflation and the growth in the demand for services. The public safety and legal services function saw a greater increase in expenses due in part to expenses related to the Phoenix Program and other related services to inmates.

Financial Analysis of the Government's Funds

As noted earlier, the County uses fund accounting to ensure and demonstrate compliance with finance-related legal requirements.

Governmental funds. The focus of the County's *governmental funds* is to provide information on near-term inflows, outflows, and balances of *spendable* resources. Such information is useful in assessing the County's financing requirements. In particular, *unreserved fund balance* may serve as a useful measure of a County's net resources available for spending at the end of the fiscal year.

As of the end of the current fiscal year, the County's governmental funds reported combined ending fund balances of \$15,191,381, an increase of \$43,828 in comparison with the prior year. The *unreserved fund balance*, which is available for spending at the County's discretion, decreased approximately \$397,830, while the reserve for inventories increased approximately \$465,514. The remainder of fund balance is *reserved* to indicate that it is not available for new spending because it has already been committed to pay debt service (\$260,403).

The general fund is the chief operating fund of the County. At the end of the current fiscal year, unreserved fund balance of the general fund was \$6,269,908. As a measure of the general fund's liquidity, it may be useful to compare both unreserved fund balance and total fund balance to total fund expenditures. Unreserved fund balance represents 25.9% of total general fund expenditures.

The fund balance of the County's general fund increased by \$999,627 during the current fiscal year. Key factor in this increase is as follows:

 The County's investment program did well during FY 07 gaining \$350,000. Also tax collections were up \$446,000.

The mental health fund has a total fund balance of \$943,769, which is a decrease of \$700,456 from the prior year. Key factor in this decrease is as follows:

 Legislation was passed by the Iowa Legislature requiring the mental health fund to carry an accrued unrestricted reserve of 10% of expenditures without a cutback of state funding for mental health services. Thus the County embarked on a couple of projects for the care of mental health clients to reduce the accrued cash balance trying to get to the 10 % cap.

The rural services fund has a total fund balance of \$130,272, which is a decrease of \$45,055 from the prior year. Key factor in this decrease is as follows:

 Alternative revenues were not used to support the soil conservation and township trustees. Cash reserves were used instead, thus reducing unrestricted cash reserves.

The secondary roads fund has a total fund balance of \$5,547,052, which is an increase of \$1,578 from the prior year.

The debt service fund has total fund balance of \$260,403, all of which is reserved for the payment of debt service. The net increase in fund balance during the current year in the debt service fund was \$9,364.

General Fund Budgetary Highlights

Differences between the original budget and the final amended budget resulted from one amendment which increased revenues by \$1,238,306.

This amendment increased budgeted expenditures by \$3,163,755 The amendment can be briefly summarized as follows:

- \$1,177,920 increase in intergovernmental revenues,
- \$50,000 increase in charges for services,
- \$10,386 increase in miscellaneous revenue,
- \$94,584 increase in public safety and legal services expenditures,
- \$29,747 increase in physical health and social services,
- \$862,153 increase in mental health expenditures,
- \$764,180 increase in County environment and education expenditures,
- \$800,000 increase in roads and transportation,
- \$47,563 increase in government services to residents expenditures,
- \$150,528 increase in administration,
- \$415,000 increase in capital outlay.

Of this increase, \$1,238,306 was to be funded out of increases in various intergovernmental revenues, charges for services and miscellaneous revenues. The remaining amount was to be budgeted from available fund balance. During the year, however, revenues did not exceed budgetary estimates and expenditures were less than budgetary estimates, thus the need to draw upon existing fund balance.

Capital Asset and Debt Administration

Capital assets. The County's, investment in capital assets for its governmental activities as of June 30, 2007, amounts to \$67,655,868 (net of accumulated depreciation of \$35,500,112). This investment in capital assets includes land, buildings and system, improvements, machinery and equipment, park facilities, roads, highways, and bridges. The total increase in the County's, investment in capital assets for the current fiscal year was 10%.

Major capital asset events during the current fiscal year included the following:

- The construction of bridges and roads total \$1,008,440 for the Secondary Roads Fund.
- The acquisition of a road grader, vehicles, and other equipment for the secondary roads fund in the amount of \$670,179.
- Land improvements to County parks and park equipment in the amount of \$778,328.
- Improvements to the County owned facilities totaling approximately \$491,313.
- The addition of 38 beds in the jail facility in the amount of \$239,515.

County of Woodbury, Iowa, Capital Assets

	200	07	20	<u>06</u>
	Governmental Activities	Component Unit	Governmental Activities	Component Unit
Land	\$ 4,770,398		\$ 4,770,398	
Construction in Progress Land Improvements	8,109,869 648,259		3,659,272 648,259	
Buildings and structures	22,093,583	\$ 539,432	21,574,859	\$ 539,432
Machinery and equipment	12,839,692	394,210	12,356,764	394,210
Infrastructure	<u>54,694,179</u> 103,155,980	933,642	<u>51,175,588</u> 94,185,140	933,642
Less accumulated depreciation	(35,500,112)	(292,040)	(32,797,370)	(239,045)
Net capital assets	\$ 67,655,868	\$ 641,602	\$ 61,387,770	\$ 694,597

Additional information on the County's capital assets can be found in note 5 of the financial statements.

Long-term debt. At the end of the current fiscal year, the County had total bonded debt outstanding of \$1,680,000.

County of Woodbury, Iowa, Outstanding Debt

	<u>200</u>	<u>2007</u>		<u>)6</u>
	Governmental Activities	Component Unit	Governmental Activities	Component Unit
Bonds payable	\$1,680,000		\$2,240,000	
Total	\$1,680,000	\$ -	\$2,240,000	\$ -

The County's total debt decreased by \$560,000 (25%) during the current fiscal year. The key factor of this decrease was that no new debt was issued in fiscal year 2007.

The County maintains a "A" rating from Standard & Poor's and an "A" rating from Moody's for general obligation debt.

State statutes limit the amount of general obligation debt a governmental entity may issue to 5% of its total assessed valuation. The current debt limitation for the County is

\$239,960,378, which is significantly in excess of the County's outstanding general obligation debt.

Additional information on the County's long-term debt can be found in note 6 of the financial statements.

Economic Factors and Next Year's Budgets and Rates


- The unemployment rate for the County is currently 3.7%, which is the same from a rate of 3.7% a year ago. This compares favorably to the state's average unemployment rate of 3.6% and the national average rate of 4.4%.
- Total assessed valuation for the County increased from \$4,474,738,466 in 2005-2006 to \$4,799,207,557 in 2006-2007, for an average annual increase of 7.2%.
- Inflationary trends in the region compare favorably to national indices.

All of these factors were considered in preparing the County's budget for the 2008 fiscal year.

During the current fiscal year, unreserved fund balance in the general fund increased to \$6,269,908. The balance of the cash reserves in the general fund will be used to help get to the state recommended cash reserve levels.

Requests for Information

This financial report is designed to provide a general overview of the County's finances for all those with an interest in the County's finances. Questions concerning any of the information provided in this report or requests for additional financial information should be addressed to the County Auditor/Recorder, 2620 Douglas Street, Sioux City, IA 51101.



COUNTY OF WOODBURY, IOWA STATEMENT OF NET ASSETS

JUNE 30, 2007

		nary Government Governmental Activities	Component Unit Siouxland District Health	
ASSETS				
Cash and Pooled Investments	\$	16,014,233	\$	962,178
Receivables:				
Property Tax		112,601		
Future Property Tax		25,277,024		
Accrued Interest		217,804		
Accounts		158,892		922
Assessments		102,52 1		
Due from Other Governmental Agencies		2,560,250		455,475
Prepaid Items		35,449		
Inventories		1,518,595		
Investment in Joint Venture		463,302		
Land		4,770,398		
Construction in Progress		8,109,869		
Infrastructure, Property and Equipment, Net		-,,		
of Accumulated Depreciation		54,775,601		641,602
Total Assets		114,116,539	2	,060,177
LIABILITIES Accounts Payable Due to Other Governmental Agencies Deferred Revenue - Future Property Tax Deferred Revenue Accrued Interest Payable Accrued Claims Payable Salaries and Benefits Payable Noncurrent Liabilities: Due within one year: General Obligation Bonds Compensated Absences Due in more than one year: General Obligation Bonds Total Liabilities		2,487,062 25,277,024 54,648 5,317 952,582 399,286 560,000 918,215 1,120,000 31,774,134		148,308 28,796 153,043 330,147
ITT ACCETO				
nvested in Capital Assets,				044.000
Net of Related Debt		65,975,868		641,602
Restricted for:				
Debt Service		255,086		00.075
Medicaid Administrative Clearing		10 111 101		29,875
Inrestricted		16,111,451		058,553
Total Net Assets		82,342,405	<u>\$</u> 1,	730,030

COUNTY OF WOODBURY, IOWA STATEMENT OF ACTIVITIES For the Year Ended June 30, 2007


	 		Program Revenues	
Functions/Programs	 Expenses		Charges for Services	
Primary Government:				
Governmental Activities:				
Public safety and legal services	\$ 11,591,421	\$	1,304,267	
Physical health and social services	4,531,985			
Mental health	11,478,487		6,364	
County environment and education	2,035,279		284,383	
Roads and transportation	8,875,077		104,569	
Government services to Residents	2,003,211		1,322,210	
Administration	6,052,674		169,612	
Non-program	52,755			
Unallocated depreciation expense	254,629			
Interest on long-term debt	79,426			
Total governmental activities	\$ 46,954,944	\$	3,191,405	
Component Unit:				
Siouxland District Health	\$ 5,046,735	_\$	431,376	

	Drogram	Revenues		Net (Expense	-	
	Operating Capital Grants Grants Contributions Contributions		G	and Changes overnmental Activities		omponent Unit
\$	969,276 387,166 7,195,798 791,200 4,498,750 13,842,190	7,149,555 24,648 \$7,174,203	\$	(9,317,878) (4,144,819) (4,276,325) (959,696) 2,877,797 (656,353) (5,883,062) (52,755) (254,629) (79,426) (22,747,146)		
\$	4,869,970				\$	254,611
Pro G D Inte Stat Loc Gar Unr Unr Mise To Net as Prior f	eneral Purposes ebt Service rest and penalties te tax credits al option sales tax nbling Taxes estricted Intergove estricted Intergove cellaneous otal general reven Change in net ass ssets - beginning Period Adjustment	ernmental revenues ent earnings ues sets		22,954,969 535,343 581,589 846,949 2,164,810 363,807 28,905 1,337,172 224,170 29,037,714 6,290,568 77,477,434 (1,425,597)		 254,611 1,475,419
Net as	ssets - beginning,	as restated	<u></u>	76,051,837		1,475,419
Net as	ssets - ending			82,342,405	\$	1,730,030

COUNTY OF WOODBURY, IOWA BALANCE SHEET Governmental Funds JUNE 30, 2007

		General	Mental Health	
Assets				
Cash and Pooled Investments	\$	6,108,508	\$ 2,27	74,251
Receivables:				
Property Tax		87,464		15,877
Future Property Tax		19,634,080	3,56	64,086
Accrued Interest		191,214		
Accounts		64,602		
Assessments				
Due from Other Funds		2,735		
Due from Other Governmental Agencies		903,435	2	27,074
Inventories				
Total Assets		26,992,038	5,88	31,288
Liabilities and Equity				
Liabilities:				
Accounts Payable		595,924	1,35	54,898
Due to Other Funds		1,714		
Deferred Revenue - Future Property Tax		19,634,080	3,56	64,086
Unearned Revenue		85,821	1	5,579
Salaries and Benefits Payable		299,591		3,046
Total Liabilities		20,617,130	4,93	7,609
Fund Balances:				
Reserved for Debt Service				
Reserved for Inventories				
Unreserved, designated for:				
Capital Expenditures		105,000		
Unreserved for:				
General Fund		6,269,908		
Special Revenue Fund			94	3,679
Capital Project Fund				
Permanent Fund				
Total Fund Balances	······	6,374,908	94	3,679
Total Liabilities and Equity	\$	26,992,038	\$ 5,88	1,288

	Rural Services	Secondary Roads	 Debt Service	(Other Governmental Funds	0	Total iovernmental Funds
\$	146,697	\$ 3,011,545	\$ 258,237	\$	1,839,571	\$	13,638,80
	6,927		2,333				112,60
	1,555,050		523,808				25,277,02
		5,741	2,124		7,243		206,32
		11,728			81,000		157,33
		80,928			21,593		102,52
							2,73
		1,439,489			190,252		2,560,25
		1,518,595					1,518,59
	1,708,674	6,068,026	 786,502		2,139,659		43,576,18
	1,804 1,555,050 6,929 14,619	371,631 71,936 77,407	523,808 2,291		142,586 2,735 54,648 4,623		2,466,843 4,449 25,277,024 237,204 399,280
	1,578,402	520,974	 526,099		204,592		28,384,80
		1,518,595	260,403				260,403 1,518,59
							105,000
							6,269,908
	130,272	4,028,457			1,851,652		6,954,060
					48,549		48,549
					34,866		34,866
	130,272	5,547,052	 260,403		1,935,067		15,191,381
;	1,708,674	\$ 6,068,026	\$ 786,502	\$	2,139,659	\$	43,576,187



COUNTY OF WOODBURY, IOWA RECONCILIATION OF THE BALANCE SHEET OF GOVERNMENTAL FUNDS TO THE STATEMENT OF NET ASSETS JUNE 30, 2007

Amounts reported for governmental activities in the statement of net assets are different because:	
Total Fund Balance - Governmental Funds (page 30)	\$ 15,191,381
Infrastructure, property, and equipment used in governmental activities are not financial resources and, therefore, are not reported in the funds.	67,655,868
The investment in joint venture recorded in governmental activities is not a financial resource and, therefore, is not reported in the fund.	463,302
Internal service funds used by management to charge the costs of self-insured health, general liability, and worker compensation are included in the statement of net assets.	1,452,830
Deferred revenues from the balance sheet that provide current financial resources for governmental activities.	182,556
Accrued expenses from the balance sheet that require current financial resources for governmental activities.	(5,317)
Bond issue costs are reported in the governmental activities but are not reported in the funds as they do not provide current economic resources.	
Long-term liabilities are not due and payable in the current period and therefore are not reported in the funds.	
General Obligation Bonds(1,680,000)Compensated Absences(918,215)	 (2,598,215)
Total Net Assets - Governmental Activities (page 26)	\$ 82,342,405

COUNTY OF WOODBURY, IOWA STATEMENT OF REVENUES, EXPENDITURES, AND CHANGES IN FUND BALANCES Governmental Funds Year Ended June 30, 2007

	General	Mental Health
Revenue:		
Property and other county tax	\$ 18,474,141	\$ 3,438,227
Interest and penalty on property tax	581,589	
Intergovernmental	2,761,287	7,320,286
Licenses and permits	10,807	
Charges for services	1,787,500	6,364
Use of money and property	1,284,450	
Miscellaneous	 96,767	5,502
Total Revenue	 24,996,541	 10,770,379
Expenditures:		
Current operating:		
Public safety and legal services	10,632,076	
Physical health and social services	4,305,209	
Mental health		11,470,835
County environment and education	1,194,665	
Roads and transportation		
Government services to residents	1,803,167	
Administration	5,879,461	
Non-program services	52,474	
Capital projects	274,476	
Debt service:		
Principal		
Interest		
Total Expenditures	 24,141,528	 11,470,835
Excess (deficiency) of revenues over expenditures	 855,013	 (700,456)
Other financing sources (uses):		
Transfers in	148,825	
Transfers (out)	(4,211)	
Total other financing sources (uses)	 144,614	-
Net Change in Fund Balances	999,627	(700,456)
Fund balances - beginning of year	 5,375,281	 1,644,135
Fund balances - end of year	\$ 6,374,908	\$ 943,679

Rural Services			condary Roads	Debt Service		Other Governmental Funds		Total Governmenta Funds	
\$	1,454,420	\$	1,731,848	\$	535,343	\$	432,962	\$	26,066,941 581,589
	21,331 28,953		5,145,896 13,456		18,388		895,451		16,162,639 53,216
			91,113 4,337		102,903		46,149 262,928		1,931,126 1,654,618
	<u>3</u> 1,504,707		49,802		656,634		<u>187,133</u> 1,824,623		<u>339,207</u> 46,789,336
	380,678						177,869		11,190,623 4,305,209 11,470,835
	400,294		6,618,403				201,959		1,796,918 6,618,403
	5,110 281		18,779				15,896		1,824,173 5,898,240 52,755
	~0 I		1,057,692				1,608,914		2,941,082
					560,000 87,270				560,000 87,270
	786,363		7,694,874		647,270		2,004,638		46,745,508
	718,344		(658,422)		9,364		(180,015)		43,828
	6,733 (770,132)		660,000				164,005 (205,220)		979,563 (979,563)
	(763,399)		660,000		~		(41,215)		
	(45,055)		1,578		9,364		(221,230)		43,828
	175,327	5	5,545,474		251,039		2,156,297		15,147,553
\$	130,272	<u>\$5</u>	5,547,052	\$	260,403	\$	1,935,067	\$	15,191,381

See Accompanying Notes to Financial Statements

COUNTY OF WOODBURY, IOWA RECONCILIATION OF THE STATEMENT OF REVENUES, EXPENDITURES, AND CHANGES IN FUND BALANCES OF GOVERNMENTAL FUNDS TO THE STATEMENT OF ACTIVITIES For the Year Ended June 30, 2007

Amounts reported for governmental activities in the statement of activities are different because: 43,828 Net change in fund balances - total governmental funds (page 33) \$ Governmental funds report capital outlays, including infrastructure, as expenditures. However, in the statement of activities, the cost of those assets is allocated over their estimated useful lives and reported as depreciation expense. Capital outlays exceeded depreciation expense in the current year as follows: Expenditures for capital assets \$ 9,445,774 (3, 169, 040)6,276,734 Depreciation expense Change in the investment in joint venture that does not require current financial resources. 35.750 Governmental funds report the proceeds from the sale of fixed assets as revenue whereas the statement of activities reports the gain on the sale of fixed assets. This is the effect on the change in net assets on the statement of activities. (8,636)Revenues reported in the funds that are not available to provide current financial resources. (76,048)Accrued interest expense that does not require current financial resources. 7,844 Internal service funds are used by management to charge the costs of selfinsured health, general liability, and worker compensation are included in the statement of net assets. The net revenue of the internal service funds is reported with governmental activities. (496, 405)(52, 499)Compensated absences that do not require current financial resources. The repayment of the principal of bonded long-term debt consumes the current financial resources of governmental funds without affecting the net assets. The statement of activities does not reflect the payment of principal on bonded long-term debt. The principal paid on bonded long-term debt during the current year was: 560,000 \$6,290,568 Change in net assets of governmental activities (page 28)

COUNTY OF WOODBURY, IOWA STATEMENT OF NET ASSETS Governmental Activities - Internal Service Fund June 30, 2007

ASSETS		
<u>Current Assets</u> Cash and Pooled Investments	\$	2,375,424
Receivables:	Ψ	2,070,424
Accrued Interest		11,482
Accounts Receivable		1,562
Due from Other Funds		1,714
Prepaid Items		35,449
Total Assets	······································	2,425,631
LIABILITIES		
<u>Current Liabilities</u>		
Accounts Payable		20,219
Accrued Claims		952,582
Total Liabilities		972,801
NET ASSETS		
Unrestricted	\$	1,452,830

щ

COUNTY OF WOODBURY, IOWA STATEMENT OF REVENUES, EXPENSES, AND CHANGES IN NET ASSETS Governmental Activities - Internal Service Fund For the Year Ended June 30, 2007

Operating revenues:	
Charges for services to operating funds	\$ 5,158,868
Reimbursement from employees/insurance	207,735
Miscellaneous	91,709
Total operating revenue	 5,458,312
Operating expenses:	
Claims paid	4,970,487
Insurance premiums	658,348
Administrative fees	327,600
Legal fees	 72,306
Total operating expenses	 6,028,741
Operating loss	(570,429)
Nonoperating income:	
Interest on investments	 74,024
Change in Net Assets	(496,405)
Net assets - beginning	 1,949,235
Net assets - ending	\$ 1,452,830

COUNTY OF WOODBURY, IOWA STATEMENT OF CASH FLOWS Governmental Activities - Internal Service Fund For the Year Ended June 30, 2007

Cash flows from operating activities:		
Cash received from employer contributions	\$	5,158,868
Cash received from retiree/other contribution		207,735
Other operating revenue		90,147
Cash payments for insurance premiums and services		(5,719,938)
Net cash (used) from operating activities	·	(263,188)
Cash flows from investing activities:		
Interest on investments		86,131
Net decrease in cash and cash equivalents		(177,057)
Cash and pooled investments - beginning of year	<u></u>	2,552,481
Cash and pooled investments - end of year	\$	2,375,424
Reconciliation of operating loss to net cash used in operating activities: Operating loss	\$	(570,429)
Change in assets and liabilities:		
(Increase) in accounts receivable		(1,562)
Decrease in prepaid expenses		3,341
(Decrease) in accounts payable		(6,784)
Increase in claims payable	<u></u>	312,246
Net cash (used) from operating activities	\$	(263,188)

COUNTY OF WOODBURY, IOWA STATEMENT OF NET ASSETS Component Unit June 30, 2007

ASSETS Cash and Pooled Investments Receivables:	\$	962,178
Accounts		922
Due from Other Governments Capital Assets	•	455,475 641,602
Total Assets		2,060,177
LIABILITIES		
Accounts Payable		148,308
Salaries and Benefits Payable		28,796
Compensated Absences		153,043
Total Liabilities		330,147
NET ASSETS		
Invested in Capital Assets		641,602
Reserved for Medicaid Administrative Clearing		29,875
Unrestricted		1,058,553
Total Net Assets	\$	1,730,030

COUNTY OF WOODBURY, IOWA STATEMENT OF ACTIVITIES Component Unit For the Year Ended June 30, 2007

Operating revenues: Intergovernmental Charges for Services Total operating revenue	\$ 4,869,970 431,376 5,301,346
Operating expenses:	
Personal and Family Health	3,336,380
Communicable Diseases	36,017
Sanitarian	960,009
Administration	436,724
Elderly Services	220,610
Depreciation	 52,995
Total operating expenses	 5,042,735
Change in net assets	258,611
Net assets - beginning	 1,475,419
Net assets - ending	\$ 1,734,030

.

COUNTY OF WOODBURY, IOWA STATEMENT OF FIDUCIARY NET ASSETS Agency Funds June 30, 2007

ASSETS		
Cash and Pooled Investments	\$ 5,773,393	
Receivables:		
Property Tax	458,095	
Future Property Tax	103,053,390	
Accounts	108,278	
Assessments	1,237,917	
Interest	9,093	
Due from Other Governments		
Total Assets	111,022,502	_
LIABILITIES		
Accounts Payable	216,782	
Due to Other Governments	110,709,229	
Trusts Payable	26,226	
Compensated Absences	54,656	
Salaries and Benefits Payable	15,609	-
Total Liabilities	\$ 111,022,502	=

Note 1 - Summary of Significant Accounting Policies

The County of Woodbury, Iowa (the County) is a political subdivision of the State of Iowa and operates under the Home Rule provisions of the Constitution of Iowa. The County operates under the Board of Supervisors form of government. Elections are on a partisan basis. Other elected officials operate independently with the Board of Supervisors. These officials are the Auditor/Recorder, Treasurer, Sheriff, and Attorney. The County provides numerous services to citizens, including law enforcement, health and social services, parks and cultural activities, planning and zoning, roadway construction and maintenance, and general administrative services.

The County's financial statements are prepared in accordance with U.S. generally accepted accounting principles (GAAP) as prescribed by the Governmental Accounting Standards Board. The Governmental Accounting Standards Board is responsible for establishing GAAP for state and local governments through its pronouncements (Statements and Interpretations). Private-sector standards of accounting and financial reporting issued prior to December 1, 1989, generally are followed in both the government-wide and proprietary fund financial statements to the extent that those standards do not conflict with or contradict guidance of the Governmental Accounting Standards Board. Governments also have the *option* of following subsequent private-sector guidance for their business-type activities and enterprise funds, subject to this same limitation. The government has elected not to follow subsequent private-sector guidance. The more significant accounting policies established in GAAP and used by the County are discussed below.

A. Reporting Entity

For financial reporting purposes, the County has included all funds, organizations, agencies, boards, commissions and authorities. The County has also considered all potential component units for which it is financially accountable and other organizations for which the nature and significance of their relationship with the County are such that exclusion would cause the County's financial statements to be misleading or incomplete. The Governmental Accounting Standards Board has set forth criteria to be considered in determining financial accountability. These criteria include appointing a voting majority of an organization's governing body and (1) the ability of the County to impose its will on that organization or (2) the potential for the organization to provide specific benefits to or impose specific financial burdens on the County.

These financial statements present Woodbury County (the primary government) and its component units. The component units discussed below are included in the County's reporting entity because of the significance of their operational or financial relationships with the County.

<u>Blended Component Units</u> are entities that are legally separate from the County, but are so intertwined with the County that they are, in substance, the same as the County. They are reported as part of the County and blended into the appropriate funds. Eleven drainage districts have been established pursuant to Chapter 468 of the Code of Iowa for the drainage of surface waters from agricultural and other lands or the protection of such lands from overflow. Although these districts are legally separate from the County, they are controlled, managed, and supervised by the Woodbury County Board of Supervisors, which is the same governing board as the primary government. The drainage districts are reported as a special revenue fund. Financial information of the individual drainage districts can be obtained from the Woodbury County Auditor's Office.

<u>Discretely Presented Component Unit</u> – Siouxland District Health is presented in a separate column to emphasize that it is legally separate from the County, but is fiscally dependent on the County. The County is financially accountable for the Siouxland District Health because the County levies taxes (if necessary) and must approve any debt issuances. Separate financial statements for Siouxland District Health are not issued.

<u>Jointly Governed Organizations</u> - The County also participates in several jointly governed organizations that provide goods or services to the citizenry of the County but do not meet the criteria of a joint venture since there is no ongoing financial interest or responsibility by the participating governments. The County Board of Supervisors are members of or appoint representatives to the following boards and commissions: Woodbury County Assessor's Conference Board, Woodbury County and Municipal Joint Disaster Services Commission, County Joint E911 Service Board, and the Woodbury County County County's financial statements only to the extent of the County's fiduciary relationship with the organization and, as such, are reported in an Agency Fund of the County.

B. Basic Financial Statements - Government-Wide Statements

The County's basic financial statements include both government-wide (reporting the County as a whole) and fund financial statements (reporting the County's major funds). Both the government-wide and fund financial statements categorize primary activities as governmental. The County has no business-type activities. The County's Public Safety and Legal Services, Physical Health and Social Services, County Environment and Education, and Government Services to Residents are classified as governmental activities. The County's internal service fund is classified as a primarily governmental type activity.

The Statement of Net Assets and the Statement of Activities report information on all of the nonfiduciary activities of the County and its component units. In the government-wide Statement of Net Assets, the governmental activities column (a) is presented on a consolidated basis by column, (b) and is reported on a full accrual, economic resource basis, which recognizes all long-term assets and receivables as well as long-term debt and obligations. The County's net assets are reported in three parts – invested in capital assets, net of related debt; restricted net assets; and unrestricted net assets. The County first uses restricted resources to finance qualifying activities.

The government-wide Statement of Activities reports both the gross and net cost of each of the County's functions (administration, law enforcement, courts, roads, etc.). The functions are also supported by general government revenues (property taxes, fines, etc.). The Statement of Activities reduces gross expenses (including depreciation) by related program revenues, operating grants, and capital grants. Program revenues must be directly associated with the function. Operating grants include operating-specific and discretionary (either operating or capital) grants while the capital grants column reflects capital-specific grants.

The County does not allocate indirect costs. Certain expenses of the County are accounted for through the internal service fund on a cost-reimbursement basis.

As a general rule, the effect of interfund activity has been eliminated from the government-wide financial statements. Exceptions to this general rule are interfund

services provided; eliminations of these charges would distort the direct costs and program revenues reported for the various functions concerned.

This government-wide focus is more on the sustainability of the County as an entity and the change in the County's net assets resulting from the current year's activities.

C. Basis of Presentation - Fund Accounting

The financial transactions of the County are reported in individual funds in the fund financial statements. Each fund is accounted for by providing a separate set of self-balancing accounts that comprises its assets, liabilities, reserves, fund equity, revenues and expenditures/expenses. The various funds are reported by generic classification within the financial statements.

The emphasis in fund financial statements is on the major funds in the governmental category. Nonmajor funds by category are summarized into a single column. GASB No. 34 sets forth minimum criteria for the determination of major funds. The County electively added funds, as major funds, which had a specific community focus. The nonmajor funds are combined in a column in the fund financial statements.

- <u>Governmental Fund Types</u> The focus of the governmental funds' measurement (in the fund statements) is upon the determination of financial position and changes in financial position (sources, uses, and balances of financial resources) rather than upon net income. The County reports the following major governmental funds.
 - <u>General Fund</u> The General Fund is the general operating fund of the County. All general tax revenues and other revenues not allocated by law or contractual agreement to some other fund are accounted for in this fund. From the fund are paid the general operating expenditures, the fixed charges and the capital improvement costs that are not paid from other funds.
 - 2) Special Revenue Funds

The Mental Health Fund is used to account for property tax and other revenues designated to be used to fund mental health, mental retardation, and developmental disabilities services.

The Rural Services Fund is used to account for property tax and other revenues to provide services which are primarily intended to benefit those persons residing in the County outside of incorporated city areas.

The Secondary Roads Fund is used to account for secondary road construction and maintenance.

3) <u>Debt Service Fund</u> – The Debt Service Fund is utilized to account for the payment of interest and principal on the County's general long-term debt.

<u>Proprietary Fund Types</u> – The focus of proprietary fund measurement is upon determination of operating income, changes in net assets, financial position, and cash flows. The generally accepted accounting principles used are those applicable to similar businesses in the private sector. The County reports the following proprietary fund:

1) Internal Service Fund – Accounts for the County's self-insured health, general liability and workers compensation insurance funds.

The County's internal service fund is presented in the proprietary fund financial statements. Because the principal users of the internal services are the County's governmental activities, the financial statements of the internal service fund is consolidated into the governmental column when presented in the government-wide financial statements. To the extent possible, the cost of these services is reported in the appropriate functional activity.

<u>Fiduciary Fund Types</u> - Fiduciary funds are used to report assets held in an agency or custodial capacity for others and therefore not available to support County programs. Since agency funds are custodial in nature, they do not involve the measurement of results of operations and are not incorporated into the government-wide statements.

The agency funds of the County account for the property taxes levied by political subdivisions within the county, collections of those amounts by the county, and the remittance of the collected amounts to the subdivisions.

D. Basis of Accounting

Basis of accounting refers to the point at which revenues or expenditures/expenses are recognized in the accounts and reported in the financial statements. It relates to the timing of the measurements made regardless of the measurement focus applied.

<u>Accrual</u> accounting is used for all activities in the government-wide financial statements and for the proprietary and fiduciary activities in the fund financial statements. Revenues are recognized when earned and expenses are recognized when incurred.

<u>Modified accrual</u> is used by all governmental funds in the fund financial statements. Under the modified accrual basis of accounting revenues are recognized when susceptible to accrual (i.e., when they become both measurable and available). "Measurable" means the amount of the transaction can be determined and "available" means collectible within the current period or soon enough thereafter to be used to pay liabilities of the current period. The government considers property taxes as available if they are collected within 60 days after year-end. A 60-day availability period is used for revenue recognition for all other governmental fund revenues with the exception of expenditure-driven grants. A one-year availability period is used for expenditure-driven grants.

Expenditures are recorded when the related fund liability is incurred. An exception to this general rule is that principal and interest on general obligation debt, if any, is recognized when due.

Those revenues susceptible to accrual are property taxes and intergovernmental revenues. Licenses, fines and permits are not susceptible to accrual because generally they are not measurable until received in cash.

Proprietary funds distinguish operating revenues and expenses from nonoperating items. Operating revenues and expenses generally result from providing services and producing and delivering goods in connection with a proprietary fund's principal ongoing operations. The principal operating revenues of the County's internal service fund is charges to customers for sales and services. Operating expenses for internal service

funds include the cost of services and administrative expenses. All revenues and expenses not meeting this definition are reported as nonoperating revenues and expenses.

- E. <u>Budgets</u> The budgetary comparison and related disclosures are reported as Required Supplementary Information. During the year ended June 30, 2007, disbursements exceeded the amounts budgeted in the mental health function and the capital projects function.
- F. <u>Cash and Pooled Investments</u> The cash balances of most County funds along with its component unit are pooled and invested. The County has defined cash and cash equivalents to include cash on hand and demand deposits. In addition, each fund's equity in the county's investment pool is treated as a cash equivalent because the funds can deposit or effectively withdraw cash at any time without prior notice or penalty. Interest earned on investments is recorded in the General Fund, unless otherwise provided by law. The County and its component unit use the following method in determining the reported amounts:

Туре	<u>Method</u>
Certificates of Deposit	Cost

- G. <u>Property Tax Receivable</u> The County's property tax rates were extended against the assessed valuation of the County as of January 1, 2005 to compute the amounts that became liens on property on July 1, 2006. These taxes were due and payable in two installments on September 30, 2006 and March 31, 2007 at the County Treasurer's Office. Property tax receivable represents taxes that are due and payable but have not been collected.
- H. <u>Future Property Taxes Receivable</u> This represents taxes certified by the Board of Supervisors to be collected in the next fiscal year for the purposes set out in the budget for the next fiscal year. By statute, the Board of Supervisors is required to certify its budget in March of each year for the subsequent fiscal year. However, by statute, the tax asking and budget certification for the following fiscal year becomes effective on the first day of that year.

Although the succeeding year property tax receivable has been recorded, the related revenue is deferred in both the government-wide and fund financial statements and will not be recognized as revenue until the year for which it is levied. For agency funds, as no revenues are recorded, the amounts are reflected as being due to other governments.

- I. <u>Due to/from Other Funds</u> During the course of operations numerous transactions occur between individual funds for goods provided or services rendered. These receivables and payables are classified as "due from other funds" or "due to other funds" on the balance sheet.
- J. <u>Due to/from Other Governments</u> Due to/from other governments represents state tax credits due from the State of Iowa, various shared revenues, grants, and reimbursements receivable and taxes and other revenues collected by the County which will be remitted to other governments.

- K. <u>Inventories</u> Inventories are valued at cost using the first-in/first-out (FIFO) method. The costs of governmental fund-type inventories are recorded as expenditures when consumed rather than when purchased.
- L. <u>Compensated Absences</u> County employees accumulate a limited amount of earned but unused vacation and sick leave hours for subsequent use or for payment upon termination, death or retirement. A liability is recorded when incurred in the governmentwide and fiduciary fund financial statements. A liability for these amounts is reported in the governmental fund financial statements only for employees that have resigned or retired. The compensated absence liability has been computed based on rates of pay in effect at June 30, 2007. The compensated absence liability attributable to the governmental activities will be paid primarily by the General, Mental Health, Rural Services and Secondary Roads Fund.
- M. <u>Deferred Revenue</u> Although certain revenues are measurable, they are not available. Available means collectible within the current period or soon enough thereafter to be used to pay liabilities of the current period. Deferred revenue in the governmental fund financial statements represents the amount of assets that have been recognized, but the related revenue has not been recognized since the assets are not collectible within the current period or soon enough thereafter to be used to pay liabilities of the current period. Deferred revenue consists of unspent grant proceeds as well as property tax receivable and other receivables not collected within sixty days after year-end.

Deferred revenue in the Statement of Net Assets consists of future year property tax receivable that will not be recognized as revenue until the year for which it is levied and unspent grant proceeds.

N. <u>Capital Assets</u> – Capital assets, which include property, equipment and vehicles, and infrastructure assets (e.g., roads, bridges, curbs, gutters, sidewalks, and similar items which are immovable and of value only to the government), are reported in the governmental activities column in the government-wide statement of net assets. Capital assets are recorded at historical cost or estimated historical cost if purchased or constructed. Donated capital assets are recorded at estimated fair market value at the date of donation. The costs of normal maintenance and repairs that do not add to the value of the asset or materially extend asset lives are not capitalized. Reportable capital assets are defined by the County as assets with initial, individual costs in excess of \$5,000. Property and equipment of the County is depreciated using the straight line method over the following estimated useful lives:

Buildings and Structures	39 – 50 Years
Infrastructure	15 – 70 Years
Machinery and Equipment	3 – 10 Years

- O. <u>Landfill</u> The County participates in a 28E agreement with Woodbury County Solid Waste Agency and therefore, is not required to account for landfill post closure costs.
- P. Long-Term Liabilities In the government-wide and proprietary fund financial statements, long-term debt and other long-term obligations are reported as liabilities in the applicable governmental activities or proprietary fund Statement of Net Assets. Bond issuance costs are reported as deferred charges and amortized over the term of the related debt.

In the governmental fund financial statements, the face amount of debt issued is reported as other financing sources. Issuance costs, whether or not withheld from the actual debt proceeds received, are reported as debt service expenditures.

- Q. <u>Fund Equity</u> In the governmental fund financial statements, reservations of fund balance are reported for amounts not available for appropriation or legally restricted by outside parties for use for a specific purpose. Designations of fund balance represent tentative management plans that are subject to change.
- R. <u>Net Assets</u> The net assets of the Internal Service Fund is designated for anticipated future catastrophic losses of the County.

Note 2 - Deposits and Pooled Investments

The County's deposits in banks at June 30, 2007 were entirely covered by federal depository insurance or by the State Sinking Fund in accordance with Chapter 12C of the Code of Iowa. This chapter provides for additional assessments against the depositories to insure there will be no loss of public funds.

The County is authorized by statute to invest public funds in obligations of the United States government, its agencies and instrumentalities; certificates of deposit or other evidences of deposit at federally insured depository institutions approved by the Board of Supervisors; prime eligible bankers acceptances; certain high rated commercial paper; perfected repurchase agreements; certain registered open-end management investment companies; and certain joint investment trusts; and warrants or improvement certificates of a drainage district.

Both the primary government and the component unit have no investments as of June 30, 2007 meeting the definition of GASB Statement 40.

Note 3 - Interfund Receivables and Payables

As of June 30, 2007, short-term interfund borrowings for operating purposes were as follows:

Fund Due to	Fund Due From	<u>Amount</u>
Internal Service	General	\$ 1,714
General	Capital Project-LEC	2,735 *
		\$ 4,449

* This interfund balance represents amounts due from/due to to other funds to cover deficit cash balances.

Note 4 - Interfund Transfers

The detail of interfund transfers for the year ended June 30, 2007 is as follows:

	Transfer Out:						
Transfer In:	General Fund		Rural Services		Nonmajor Governmental	Total Transfer In	
General Fund	\$	-	\$	-	\$ 148,825	\$	148,825
Rural Services		-		-	6,733		6,733
Secondary Roads		-	660	0,000	-		660,000
Nonmajor Governmental Funds	,	4,211	11(),132	49,662		164,005
Total Transfer Out	\$ 4	4,211	\$ 77(),132	\$ 205,220	\$	979,563

Note 4 - Interfund Transfers (Continued)

Transfers are used to:

- 1. Move resources from the fund statutorily required to collect the resources to the fund statutorily required to expend the resources.
- 2. Move unrestricted revenues collected in the general and rural services fund to finance various programs and capital projects accounted for in other funds in accordance with budgetary authorizations.
- 3. Make corrections for receipts recorded in or expenditures expended from the wrong fund.

Note 5 - Capital Assets

A summary of changes in capital assets, including the component unit, is as follows:

	I	Balance July 1, 2006		Additions		Deletions		Balance June 30, 2007
Governmental Activities:			-		·		-	
Capital assets not being depreciated:	٨	4 770 000	•		•		~	4 770 200
Land Construction in Progress	\$	4,770,398	\$	8,408,364	\$	- 3,957,767	\$	4,770,398 8,109,869
Total capital assets not being depreciated		3,659,272 8,429,670	-	8,408,364	·	3.957.767	-	12,880,267
Fotal capital assets not being depreciated		0,429,070	-	0,400,304	• ••	3,837,707	•	
Capital assets being depreciated:								
Land Improvements		648,259		_		~		648,259
Buildings and Structures		21,574,859		518,724		-		22,093,583
Machinery and Equipment		12,356,764		957,862		474,934		12,839,692
Infrastructure		51,175,588		3,518,591		, -		54,694,179
Total capital assets being depreciated		85,755,470	-	4,995,177		474,934		90,275,713
			-		_			
Less accumulated depreciation for:								
Land Improvements		23,603		8,670		-		32,273
Buildings and Structures		5,452,909		663,906		-		6,116,815
Machinery and Equipment		9,072,946		961,996		466,298		9,568,644
Infrastructure		18,247,912		1,534,468		-		19,782,380
Total accumulated depreciation		32,797,370		3,169,040	_	466,298		35,500,112
·····				4 000 40-				~ 1 775 001
Total capital assets being depreciated, net		52,958,100		1,826,137		8,636		54,775,601
Governmental activities capital assets, net		61,387,770	\$	10,234,501	\$_	3,966,403	\$	67,655,868
Component Unit:								
Capital assets being depreciated:								
Buildings and Structures		539,432	\$	_	\$	-	\$	539,432
Equipment		394,210	¥	-	Ψ	-	Ψ	394,210
Total capital assets being depreciated		933,642			••••			933,642
Less accumulated depreciation for:								
Buildings and Structures		43,179		27,801		-		70,980
Equipment		195,866		25,194		-		221,060
Total accumulated depreciation		239,045		52,995				292,040
Total capital assets being depreciated, net	\$	694,597	\$_	(52,995)	\$		\$	641,602

Note 5 - Capital Assets (Continued)

Depreciation expense was charged to functions of the primary government as follows:

Public safety and legal services	\$ 431,718
Physical health and social services	93,371
Mental health	838
County environment and education	169,366
Roads and transportation	2,155,834
Government services to residents	61,909
Administration	1,375
Unallocated Depreciation Expense	254,629
	\$ 3,169,040

Note 6 - Long-Term Liabilities

The County's computed legal debt limit as of June 30, 2007, is \$239,960,378 of which \$1,680,000 is committed for outstanding general obligation debt.

The following is a summary of changes in long-term liability for the year ended June 30, 2007:

	O Boi	General bligation nds/Capital pan Notes	pensated sences	Total		
Balance beginning of year Increases Decreases	\$	2,240,000 - 560,000	\$ 865,716 918,215 865,716	\$	3,105,716 918,215 1,425,716	
Balance end of year	\$	1,680,000	\$ 918,215	\$	2,598,215	
Due within one year	\$	560,000	\$ 918,215	\$	1,478,215	

Bonds Payable

A summary of the County's June 30, 2007 general obligation bonded indebtedness is as follows:

	Date Of Issue	Interest Rates	Annual Payments	Amount Originally Issued	Outstanding June 30 2006
General Obligation Bonds/ Capital Loan Notes:					
Series 2002 Series 2003 Series 2004 Series 2006	2002 2003 2004 2006	4.8% 2.53% 2.8-3.4% 4.5%	\$ 80,000 160,000 160,000 160,000	\$ 800,000 800,000 800,000 800,000	\$ 400,000 160,000 480,000 640,000 \$ 1,680,000

Note 6 - Long-Term Liabilities (Continued)

The annual requirements to amortize all bonds outstanding as of June 30, 2007, are as follows:

Fiscal	Obli	eneral gations onds
<u>Year</u>	<u>Principal</u>	Interest
2008	\$ 560,000	\$ 63,808
2009	400,000	45,040
2010	400,000	29,760
2011	240,000	14,080
2012	80,000	3,840
	\$ 1,680,000	\$ 156,528

\$260,403 is available in the Debt Service Fund to service the General Obligation Bonds. The general obligation bonds are to be retired through property tax levies.

Note 7 - Risk Management

The County is self-insured for health insurance and has purchased a Stop Loss Policy for medical insurance in excess of \$100,000 per covered employee. A premium is charged to each fund that has employees and is calculated using trends in actual claims experience. Liabilities of the fund are reported when it is probable that a loss has occurred and the amount of the loss can be reasonably estimated. Liabilities include an amount for claims that have been incurred but not reported (IBNR). Claim liabilities are calculated considering the effects of inflation, recent claim settlement trends including frequency and amount of payouts and other economic and social factors. Changes in the balances of claims liabilities follow:

	2007	2006
Unpaid claims, beginning of fiscal year	\$ 418,037	\$ 390,036
Incurred claims (including IBNR's)	4,649,335	2,814,917
Claim payments	(4,406,410)	(2,786,916)
Unpaid claims, end of fiscal year	\$ 660,	962 \$ 418,037

The County also self-insures for worker's compensation and personal injury liability. Incurred but not reported claims for these coverages are estimated based on historical costs. Changes in balances of the claims liabilities follow:

	2007	2006
Unpaid claims, beginning of fiscal year	\$ 222,299	\$ 235,071
Incurred claims (including IBNR's)	138,731	91,438
Claim payments	(64,410)	(104,210)
Unpaid claims, end of fiscal year	291,620	222,299
Total unpaid claims	\$ 952,582	\$ 640,336

Property coverage, boiler, and elected officials errors and omissions policies are purchased by the County from an insurer.

The self-insurance funds are accounted for in the Internal Service Fund. There have been no significant changes in insurance coverage from prior year, nor were there settlements in excess of coverage the last three years.

Note 8 - Pension and Retirement

<u>Iowa Public Employees Retirement System</u> - The County contributes to the Iowa Public Employees Retirement System (IPERS), which is a cost-sharing multiple-employer defined benefit plan administered by the State of Iowa. IPERS provides retirement and death benefits which are established by state statute to plan members and beneficiaries. IPERS issues a publicly available financial report that includes financial statements and required supplementary information. The report may be obtained by writing to IPERS, P.O. Box 9117, Des Moines, Iowa 50306-9117.

Most regular plan members are required to contribute 3.70 percent of their annual covered salary and the County is required to contribute 5.75 percent of covered salary. Certain employees in special risk occupations and the County contribute an actuarially determined contribution rate. Contribution requirements are established by state statute. The County contribution to IPERS for the years ended June 30, 2007, 2006 and 2005 were \$989,616, \$942,894, and \$911,207, respectively, equal to the required contributions for each year.

Note 9 - Contingency

The County receives significant financial assistance from the U.S. government. Entitlement to the resources is generally based on compliance with terms and conditions of the grant agreements and applicable federal regulations, including the expenditure of the resources for eligible purposes. Substantially all grants are subject to financial and compliance audits by the grantors. Any disallowances as a result of these audits become a liability of the fund that receives the grant. As of June 30, 2007, the County estimates that no material liabilities will result from such audits.

The County is a defendant in a number of lawsuits in its normal course of operations. The outcome of these lawsuits is not presently determinable and an estimate of possible losses cannot be made.

Note 10 - Conduit Debt Obligations

From time to time, the County has issued Industrial Revenue Bonds to provide financial assistance to private-sector entities for the acquisition and construction of industrial and commercial facilities deemed to be in the public interest. The bonds are secured by the property financed and payable solely from the private-sector entity. Neither the County, the State, nor any political subdivision thereof is obligated in any manner for repayment of the bonds. Accordingly, the bonds are not reported as liabilities in the accompanying financial statements.

As of June 30, 2007, Industrial Revenue Bonds outstanding had an original issue amount of \$34,024,000. The outstanding balance at June 30, 2007 was \$22,114,945.

Note 11 - E911 Telephone Surcharge Revenue Note

The Woodbury County E911 Services Board (E911 Board) issued an E911 Telephone Surcharge Revenue Note in the amount of \$2,500,000 for the purpose of paying costs of acquiring certain items of equipment for the Woodbury County E911 Service Area. The E911 Board has pledged the income derived from the monthly telephone surcharge of \$1.00 per access line for payment of the loan. The Note is not a general obligation of the E911 Board or the County nor will it be payable in any manner by taxation and neither the E911 Board nor the County shall in any manner be liable by reason of the failure of the surcharge revenues to be sufficient for the payment of the loan. The oustanding principal balance at June 30, 2007 was \$2,137,404.

Note 12 - Joint Venture

The Woodbury County Information and Communication Commission (WCICC) was formed in fiscal year 1988. WCICC was established to operate a combined data processing and communications center for the City and the County. Each governmental unit selects two of its members to serve on the commission and the fifth member is selected by the commission. The operating budget is approved by both governments with contributions for operations from both. All assets, liabilities and equity are owned on a 60/40 basis. Summary financial information as of, and for the fiscal year ended June 30, 2007 is presented as follows:

Fixed Assets	\$ 1,165,863
Other Assets	205,449
Total Assets	\$ 1,371,312
Total Liabilities	213,056
Fund Equity	<u>1,158,256</u>
Total Liabilities and Equity	\$ 1,371,312
Total Revenue	2,224,296
Total Expenditures	(2,015,779)
Net Increase in Fund Balance	\$ 208,517

The Woodbury County Information and Communication Commission does not publish separate financial statements. The County's share of the equity is reported in the government-wide financial statements as an investment in joint venture.

County's Share of Joint Venture:	
Assets	40%
Liabilities	40%
Equity	40%

Note 13 - Construction Commitment

The County has entered into contracts totaling \$2,628,035 for bridge construction, roadway paving, and courthouse renovations. As of June 30, 2007, costs of \$1,721,258 had been incurred against the contract. The balance of \$906,777 remaining at June 30, 2007 will be paid as work on the projects progress.

Note 14 - Fund Balance Designation

The County Board of Supervisors designated \$105,000 of the general fund balance in fiscal year 2007 for the purchase of computers, printers, and related software. It is the intention of the Board to designate \$105,000 each year through June 30, 2009 at which time the equipment will be purchased. The total designation at June 30, 2007 is \$105,000.

The designation is included in unreserved fund balances in the government-wide financial statements and as a designated unreserved fund balance in the fund financial statements.

Note 15 - Deficit Fund Equity

The County has one fund with a deficit equity balance at June 30, 2007. The County intends to finance this deficit with capital project debt financing. The individual fund deficit was as follows:

Capital Project – LLC

<u>\$ 2,735</u>

Note 16 - Prior Period Adjustment

In the government-wide financial statements for the year ended June 30, 2006, construction in progress was overstated by \$1,425,597. The beginning net assets for governmental activities have been adjusted to correct the overstatement at June 30, 2006.

REQUIRED SUPPLEMENTARY INFORMATION

COUNTY OF WOODBURY, IOWA SCHEDULE OF REVENUES, EXPENDITURES, AND CHANGES IN FUND BALANCE, BUDGET AND ACTUAL, ALL GOVERNMENTAL FUND TYPES, BUDGETARY BASIS

Year Ended June 30, 2007

<u>- Tour Endeu oune ou, 2007</u>				Variance with Final Budget
		d Amounts	.	Positive
	Original	Amended	Actual	(Negative)
Revenue:	A 05 004 700	A A - A - A - 7 - A	.	• • • • • • • • • • •
Property and other county tax	\$ 25,661,700	\$ 25,661,700		\$ 5,551,137
Interest and penalty on property tax	319,000	319,000		262,589
Intergovernmental	14,058,984	15,236,904	11,016,743	(4,220,161)
Licenses and permits	40,484	40,484	53,216	12,732
Charges for services	1,956,309	2,006,309	1,931,126	(75,183)
Use of money and property	1,006,200	1,006,200	1,654,618	648,418
Miscellaneous	221,274	231,660	339,207	107,547
Total Revenue	43,263,951	44,502,257	46,789,336	2,287,079
Expenditures:				
Current operating:				
Public safety and legal services	11,109,842	11,204,426	11,190,623	13,803
Physical health and social services	4,504,209	4,533,956	4,305,209	228,747
Mental health	10,084,845	10,946,998	11,470,835	(523,837)
County environment and education	2,287,570	3,051,750	1,796,918	1,254,832
Roads and transportation	6,762,831	7,562,831	6,618,403	944,428
Government services to residents	2,061,227	2,108,790	1,824,173	284,617
Administration	6,175,879	6,326,407	5,898,240	428,167
Non-program services	511,635	511,635	52,755	458,880
Capital projects	2,187,660	2,602,660	2,941,082	(338,422)
Debt service:	_,,,			(000,122)
Principal	560,000	560,000	560,000	-
Interest	89,936	89,936	87,270	2,666
Total Expenditures	46,335,634	49,499,389	46,745,508	2,753,881
Total Exponences		40,400,000	40,740,000	2,100,001
Excess (deficiency) of revenues over expenditures	(3,071,683)	(4,997,132)	43,828	5,040,960
Other financing sources (uses):				
Transfers in	4,610,711	4,610,711	979,563	(3,631,148)
Transfers out	(4,610,711)	(4,610,711)	(979,563)	3,631,148
Issuance of bonds		938,000		(938,000)
Total other financing sources (uses)	-	938,000	-	(938,000)
	<u></u>			<u></u>
Net Change in Fund Balances	\$ (3,071,683)	\$ (4,059,132)	43,828 -	\$ 4,102,960
Fund balances - beginning of year			15,147,553	
Fund balances - end of year			\$ 15,191,381	

COUNTY OF WOODBURY, IOWA Notes to Required Supplementary Information – Budgetary Reporting June 30, 2007


The budgetary comparison is presented as Required Supplementary Information in accordance with Governmental Accounting Standards Board Statement No. 41 for governments with significant budgetary perspective differences resulting from not being able to present budgetary comparisons for the General Fund and each major Special Revenue Fund.

In accordance with the Code of Iowa, the County Board of Supervisors annually adopts a budget on the modified accrual basis following required public notice and hearing for all funds except Agency Funds and the Internal Service Fund, and appropriates the amount deemed necessary for each of the different County offices and departments. The budget may be amended during the year utilizing similar statutorily prescribed procedures. Encumbrances are not recognized in the modified accrual budget and appropriations lapse at year end.

Formal and legal budgetary control is based upon 10 major classes of expenditures known as functions, not by fund. These 10 functions are: public safety and legal services, physical health and social services, mental health, county environment and education, roads and transportation, governmental services to residents, administration, non-program, debt service and capital projects. Function disbursements required to be budgeted include disbursements for the General Fund, Special Revenue Funds, Debt Service Fund and Capital Projects Funds. Although the budget document presents function disbursements by fund, the legal level of control is at the aggregated function level, not by fund. Legal budgetary control is also based upon the appropriation to each office or department. During the year, one budget amendments increased budgeted disbursements by \$3,163,755. The budget amendment is reflected in the final budgeted amounts.

In addition, annual budgets are similarly adopted in accordance with the Code of Iowa by the appropriate governing body as indicated: for the County Extension Office by the County Agricultural Extension Council, for the County Assessor by the County Conference Board, for the E911 System by the Joint E911 Service Board and for Emergency Management Services by the County Emergency Management Commission.

During the year ended June 30, 2007, disbursements exceeded the amounts budgeted in the mental health and capital projects functions.



OTHER SUPPLEMENTARY INFORMATION

.

COUNTY OF WOODBURY, IOWA COMBINING BALANCE SHEET Governmental Nonmajor Funds JUNE 30, 2007

Special Revenue Funds								
Recorder Records		El Tra	lectronic		EMS Loan	County Governme Assistane		
Ma	inagement		Fee		Fund		Fund	
\$	182,410	\$	16,896	\$	110,848	\$	2,717	
	288		148		842			
					79,000			
	5,280							
	187,978		17,044		190,690		2,717	
	1,221							
	1,221				-		-	
	186,757		17,044		190,690		2,717	
	186,757		17,044		190,690		2,717	
\$	187,978	\$	17,044	\$	190,690	\$	2,717	
	í	Records Management \$ 182,410 288 5,280 187,978 1,221 1,221 186,757 186,757	Recorder Records F Records Tra Management \$ 182,410 \$ 288 288 5,280 187,978 1,221 1,221 186,757 186,757	Recorder Records Management Recorder Electronic Transaction Fee \$ 182,410 16,896 288 148 5,280 148 5,280 17,044 1,221 - 186,757 17,044	Recorder Records Recorder Electronic Transaction Management Fee \$ 182,410 16,896 288 148 5,280 148 187,978 17,044 1,221 - 186,757 17,044	Recorder Records Electronic Transaction Fee EMS Loan Fund \$ 182,410 16,896 110,848 288 148 842 79,000 5,280 137,978 17,044 190,690 1,221 - - - 186,757 17,044 190,690 190,690	Recorder Electronic EMS Go Records Transaction Loan As Management Fee Fund As \$ 182,410 16,896 110,848 \$ 288 148 842 79,000 5,280 79,000 5,280 110,848 1,221 - - - 1,221 - - - 1,221 - - - 1,221 - - - 1,221 - - - 1,221 - - - 1,221 - - - 1,86,757 17,044 190,690 -	

					Specia	al R	evenue Fu	nds	;	 		
Infrastructure Economic Development Fund		County Library Fund					REAP Fund		Drainage Districts Fund	Sheriff's Reserve Fund	Sheriff's Donation Fund	
\$	251,619	\$	83,537	\$	102,910	\$	88,842	\$	43,043	\$ 12,425	\$	23,526
					218		253					
										2,000		
									21,593			
	63,415				464							
	315,034		83,537		103,592		89,095		64,636	14,425		23,526
			3,056						32,559	178		
			2,269									
	-		5,325		_		-		32,559	 178		
	315,034		78,212		103,592		89,095		32,077	14,247		23,526
	315,034		78,212		103,592		89,095		32,077	 14,247		23,526
;	315,034	\$	83,537	\$	103,592	\$	89,095	\$	64,636	\$ 14,425	\$	23,526

(continued)

COUNTY OF WOODBURY, IOWA COMBINING BALANCE SHEET - (Continued) Governmental Nonmajor Funds JUNE 30, 2007

	·	Special Revenue Funds										
	DARE Fund			Nature Center Fund		LLEBG Fund	Conservatio Reserve Fund					
Assets												
Cash and Pooled Investments	\$	26,762	\$	287,202	\$	31,549	\$	411,107				
Receivables:												
Accrued Interest				2,987				2,369				
Accounts												
Assessments												
Due from Other Governmental Agencies								121,093				
Total Assets	<u></u>	26,762		290,189	• •••••	31,549		534,569				
Liabilities and Equity Liabilities:												
Accounts Payable Due to Other Funds								27,406				
Deferred Revenue						22,472		32,176				
Salaries and Benefits Payable								2,354				
Total Liabilities		-		-		22,472	· · · · · ·	61,936				
Fund Balances: Unreserved for:												
Special Revenue Fund Capital Project Fund Permanent Fund		26,762		290,189		9,077		472,633				
Total Fund Balances	<u></u>	26,762		290,189		9,077		472,633				
Total Liabilities and Equity	\$	26,762	\$	290,189	\$	31,549	\$	534,569				

 Capital			-		
		ourthouse	P	ermanent	
 LEC	Re	enovation		Fund	Total
	\$	129,450	\$	34,728	\$ 1,839,571
				138	7,243 81,000
					21,593 190,252
 -		129,450		34,866	 2,139,659
\$ 2,735		78,166			142,586 2,735 54,648 4,623
 2,735		78,166		~	204,592
(2,735)		51,284		34,866	1,851,652 48,549 34,866
 (2,735)		51,284		34,866	1,935,067
\$ 	\$	129,450	\$	34,866	\$ 2,139,659

COUNTY OF WOODBURY, IOWA COMBINING STATEMENT OF REVENUES, EXPENDITURES, AND CHANGES IN FUND BALANCES Governmental Nonmajor Funds Year Ended June 30, 2007

			ecial Rev	enue	Funds			
	Re	corder cords agement	Recorder Electronic Transaction Fee		EMS Loan Fund		Gov Ass	ounty ernment istance ⁻ und
Revenue:		<u> </u>	-					
Property and other county tax								
Intergovernmental								
Charges for services	\$	21,501						
Use of money and property		1,419	\$	1,779	\$	4,369		
Miscellaneous								
Total Revenue		22,920		1,779		4,369		-
Expenditures:								
Current operating:								
Public safety and legal services								
County environment and education								
Government services to residents		15,896						
Capital projects								
Total Expenditures		15,896		-				~
Excess (deficiency) of revenues over expenditures	<u></u>	7,024		1,779		4,369		
Other financing sources (uses):								
Transfers in								
Transfers (out)								
Total other financing sources (uses)		-	<u></u>	-	·····	-		
Net Change in Fund Balances		7,024		1,779		4,369		-
Fund balances - beginning of year		179,733		15,265	1	86,321		2,717
Fund balances - end of year	\$	186,757	\$	17,044	\$1	90,690	\$	2,717

	· · ·				Specia	Re	venue Fur	ds																								
Infrastructure Economic Development Fund		County Library Fund		Library		F	orfeiture Fund		REAP Fund		rainage istricts Fund	R	heriff's eserve Fund	D	heriff's onation Fund																	
\$	\$ 432,962				\$ 37,165		\$ 37,165		\$ 37,165		\$ 37,165		\$ 37,165		\$ 37,165		\$ 37,165		\$ 37,165		\$ 37,165	\$ 37,165			\$	39,230	\$	24,648				
	100.000		6,617	\$	19,246		1,531			\$	8,505	\$,																			
•	432,962		43,782		21,832		40,761		24,648		8,505		22,475																			
			169,994		11,014						12,509		16,269																			
	213,062								35,582																							
	213,062		169,994		11,014		~		35,582		12,509		16,269																			
· ·	219,900		(126,212)		10,818		40,761		(10,934)		(4,004)		6,206																			
	520 (172,875)		110,132																													
	(172,355)		110,132		-		**	<u>.</u>			-																					
	47,545 267,489		(16,080) 94,292		10,818 92,774		40,761 48,334		(10,934) 43,011		(4,004) 18,251		6,206 17,320																			
\$	315,034	\$	78,212	\$	103,592	\$	89,095	\$	32,077	\$	14,247	\$	23,526																			

(continued)

COUNTY OF WOODBURY, IOWA COMBINING STATEMENT OF REVENUES, EXPENDITURES, AND CHANGES IN FUND BALANCES - (Continued) Governmental Nonmajor Funds Year Ended June 30, 2007

	Special Revenue Funds							
	DA Fu	RE nd	Nature Center Fund	LLEBG Fund	Conserva Reser Func	ve		
Revenue:								
Property and other county tax Intergovernmental Charges for services				\$ 177,733	\$ 641	,323		
Use of money and property Miscellaneous	\$	509	\$ 14,386 28,215	1,296		,916 ,671		
Total Revenue		509	42,601	179,029		,910		
Expenditures: Current operating: Public safety and legal services County environment and education Government services to residents				138,077	·	,965		
Capital projects				400.077	829,			
Total Expenditures	·			138,077	861,	,345		
Excess (deficiency) of revenues over expenditures		509	42,601	40,952	98,	565		
Other financing sources (uses): Transfers in								
Transfers (out)				(32,345)				
Total other financing sources (uses)		_		(32,345)	· · ·			
Net Change in Fund Balances		509	42,601	8,607	98,	565		
Fund balances - beginning of year	26	6,253	247,588	470	374,	068		
Fund balances - end of year	\$ 26	,762	\$ 290,189	\$ 9,077	\$ 472,	633		

	Capital F								
		Co	urthouse	Pe	rmanent				
	LEC	Re	novation		Fund	Total			
						\$	432,962		
							895,451		
							46,149		
				\$	1,646		262,928		
\$	2,925	\$	13,970				187,133		
	2,925		13,970		1,646		1,824,623		
							477.000		
							177,869 201,959		
							201,959		
	170 046		260 074						
\ <u></u>	170,816 170,816		360,074 360,074		<u></u>		1,608,914 2,004,638		
	170,010		300,074	·			2,004,030		
	(167,891)		(346,104)		1,646		(180,015)		
	49,771		3,582				164,005		
	· · · · ·		-,				(205,220)		
····	49,771		3,582				(41,215)		
					····		····· // //·····		
	(118,120)		(342,522)		1,646		(221,230)		
	115,385		393,806		33,220	·	2,156,297		
\$	(2,735)	\$	51,284	\$	34,866	\$	1,935,067		

COUNTY OF WOODBURY, IOWA COMBINING STATEMENT OF FIDUCIARY NET ASSETS Agency Funds JUNE 30, 2007

	R	County Recorder/ Auditor			Ag xtension ducation	County Assessor		
ASSETS								
Cash and Pooled Investments	\$	224,404	\$	222,434	\$ 2,418	\$	205,029	
Receivables:								
Property Tax					1,644		2,397	
Future Property Tax					369,013		537,878	
Accounts		3,236						
Assessments								
Interest								
Due from Other Governments								
Fotal Assets		227,640		222,434	 373,075		745,304	
JABILITIES								
Accounts Payable							21,437	
Due to Other Governments		227,640		218,968	373,075		707,513	
Trusts Payable				3,466	·		•	
Compensated Absences				·			16,354	
Salaries and Benefits Payable								
otal Liabilities	\$	227,640	\$	222,434	\$ 373,075	\$	745,304	

City Assessor		Area Schools Schools				Corporations Townships			City Special Assessments			Auto License-Us Tax	
\$	234,844	\$ 763,253	\$	33,106	\$	861,906	\$	3,917	\$	84,361	\$	1,548,011	
	4,277	214,946		9,695	_	223,565		1,525					
	960,085	48,421,260		2,176,293	50),236,112		342,393					
										976,625			
	4 400 000	40.000 450				004 500		047.005		1 000 000		4 5 40 04	
	1,199,206	49,399,459		2,219,094	5	1,321,583		347,835		1,060,986		1,548,01	
	32,687												
	1,135,311	49,399,459		2,219,094	51	,321,583		347,835		1,060,986		1,548,01 <i>1</i>	
	21,879												
<u> </u>	9,329 1,199,206	\$ 49,399,459	\$	2,219,094	\$ 51	,321,583	\$	347,835	\$	1,060,986	\$	1,548,01	

(continued)

COUNTY OF WOODBURY, IOWA COMBINING BALANCE SHEET - (Continued) Agency Funds JUNE 30, 2007

Revenue	-	EMS aining	Joint Disaster	Bankruptcy		Drainage Districts	
ASSETS							
Cash and Pooled Investments	\$	369		\$	6,016	\$	397,320
Receivables:				•		•	· · · , · · · ·
Property Tax							
Future Property Tax							
Accounts			4,550				
Assessments							261,292
Accrued Interest							8,718
Due from Other Governments			382,336				
Total Assets		369	386,886		6,016		667,330
LIABILITIES							
Accounts Payable			157,613				3,785
Due to Other Governments		369	206,570		6,016		663,545
Trusts Payable							,
Compensated Absences			16,423				
Salaries and Benefits Payable			6,280				
Total Liabilities	\$	369	\$ 386,886	\$	6,016	\$	667,330

P	roperty Tax	claimed operty	Cond	lemnation	 Tax Sale	Er	nergency 911	Loan Com Tax	uture Tax Payment
\$	162	\$ 3,747	\$	8,662	\$ 40,769	\$	359,226		\$ 694,938
	46 10,356								
	,			160			100,332		
							317		
	10,564	 3,747		8,822	 40,769		459,875	**	 694,938
	10,564	3,747		8,822	40,769		1,260 458,615		694,938
\$	10,564	\$ 3,747	\$	8,822	\$ 40,769	\$	459,875	\$ -	\$ 694,938

(continued)

COUNTY OF WOODBURY, IOWA COMBINING BALANCE SHEET - (Continued) Agency Funds JUNE 30, 2007

	DNR enses	 urthouse undation	Ele	ecorder ectronic Fees	SEAT aining		Total
ASSETS							
Cash and Pooled Investments	\$ 46,035	\$ 22,702	\$	5,173	\$ 4,591	\$	5,773,393
Receivables:							
Property Tax							458,095
Future Property Tax						1	03,053,390
Accounts							108,278
Assessments							1,237,917
Accrued Interest		58					9,093
Due from Other Governments							382,336
Total Assets	 46,035	 22,760		5,173	4,591	1	11,022,502
LIABILITIES							
Accounts Payable							216,782
Due to Other Governments	46,035			5,173	4.591	1	10,709,229
Trusts Payable	÷	22,760					26,226
Compensated Absences		· ·					54,656
Salaries and Benefits Payable							15,609
Total Liabilities	\$ 46,035	\$ 22,760	\$	5,173	\$ 4,591	\$1	11,022,502

-

	E	Salance	-					Balance
		July 1,		Addi-		Deduc-		June 30,
······		2006		tions		tions		2007
County Auditor								
Assets								
Cash and Pooled Investments	\$	365,515	\$	7,705,370	\$	7,846,481	\$	224,404
Accounts Receivable		2,963		3,236	<u></u> ,	2,963	******	3,236
Total Assets		368,478		7,708,606		7,849,444		227,640
Liabilities								
Due to Other Governments		368,478		7,708,606		7, <u>849,444</u>		227,640
Total Liabilities		368,478		7,708,606		7,849,444		227,640
County Sheriff								
Assets								
Cash and Pooled Investments		87,847		1,589,158		1,454,571		222,434
Total Assets		87,847		1,589,158		1,454,571		222,434
Liabilities								
Due to Other Governments		85,839		1,444,340		1,311,211		218,968
Trusts Payable		2,008		144,818		143,360		3,466
Total Liabilities		87,847		1,589,158		1,454,571		222,434
Agricultural Extension Education Assets								
Cash and Pooled Investments		2,408		150,737		150,727		2,418
Property Tax Receivable		997		1,644		997		1,644
Future Property Tax Receivable		150,791		369,013		150,791		369,013
Total Assets		154,196		521,394		302,515		373,075
Liabilities								
Due to Other Governments		154,196		521,394		302,515		373,075
Total Liabilities		154,196		521,394		302,515		373,075
County Assessor Assets								
Cash and Pooled Investments		169,838		472,129		436,938		205,029
Property Tax Receivable		3,099		2,397		430,938 3,099		205,029 2,397
Future Property Tax Receivable		3,099 468,617		2,397 537,878		3,099 468,617		2,397 537,878
Total Assets		641,554	······	1,012,404	<u></u> ,	908,654	·····	745,304
Linbilling								
Liabilities		00 470		04 407		00.470		04 407
Accounts Payable		23,178		21,437		23,178		21,437
Due to Other Governments		606,198		974,613		873,298		707,513
Compensated Absences		12,178		16,354		12,178		16,354
Total Liabilities	\$	641,554	\$	1,012,404	\$	908,654	\$	745,304

(Continued)

	Balance July 1, 2006	Addi- tions	Deduc- tions	Balance June 30, 2007
City Assessor				
Assets				
Cash and Pooled Investments	\$ 215,513	\$ 974,233	\$ 954,902	\$ 234,844
Property Tax Receivable	6,308	4,277	6,308	4,277
Future Property Tax Receivable	953,925	960,085	953,925	960,085
Total Asset	1,175,746	1,938,595	1,915,135	1,199,206
Liabilities				
Accounts Payable	39,761	32,687	39,761	32,687
Due to Other Governments	1,087,725	1,874,700	1,827,114	1,135,311
Compensated Absences	39,272	21,879	39,272	21,879
Salaries & Benefits Payable	8,988	9,329	8,988	9,329
Total Liabilities	1,175,746	1,938,595	1,915,135	1,199,206
Schools				
Assets				
Cash and Pooled Investments	745,870	46,347,474	46,330,091	763,253
Property Tax Receivable	306,313	214,946	306,313	214,946
Future Property Tax Receivable	46,395,871	48,421,260	46,395,871	48,421,260
Total Assets	47,448,054	94,983,680	93,032,275	49,399,459
Liabilities				
Due to Other Governments	47,448,054	94,983,680	93,032,275	49,399,459
Total Liabilities	47,448,054	94,983,680	93,032,275	49,399,459
Area Schools				
Assets				
Cash and Pooled Investments	31,292	2,063,486	2,061,672	33,106
Property Tax Receivable	12,562	9,695	12,562	9,695
Future Property Tax Receivable	2,092,816	2,176,293	2,092,816	2,176,293
Total Assets	2,136,670	4,249,474	4,167,050	2,219,094
Liabilities				
Due to Other Governments	2,136,670	4,249,474	4,167,050	2,219,094
Total Liabilities	\$ 2,136,670	\$ 4,249,474	\$ 4,167,050	\$ 2,219,094

.

	Balance	······································		Balance
•	July 1,	Addi-	Deduc-	June 30,
	2006	tions	tions	2007
Corporations				
Assets				
Cash and Pooled Investments	\$ 672,530	\$ 48,538,663	\$ 48,349,287	\$ 861,906
Property Tax Receivable	318,259	223,565	318,259	223,565
Future Property Tax Receivable	48,449,652	50,236,112	48,449,652	50,236,112
Total Assets	49,440,441	98,998,340	97,117,198	51,321,583
Liabilities				
Due to Other Governments	49,440,441	98,998,340	97,117,198	51,321,583
Total Liabilities	49,440,441	98,998,340	97,117,198	51,321,583
Townships				
Assets				
Cash and Pooled Investments	5,616	461,600	463,299	3,917
Property Tax Receivable	3,067	1,525	3,067	1,525
Future Property Tax Receivable	463,897	342,393	463,897	342,393
Total Assets	472,580	805,518	930,263	347,835
Liabilities				
Due to Other Governments	472,580	805,518	930,263	347,835
Total Liabilities	472,580	805,518	930,263	347,835
City Special Assessments				
Assets				
Cash and Pooled Investments	46,374	398,069	360,082	84,361
Assessments Receivable	1,086,840	976,625	1,086,840	976,625
Total Assets	1,133,214	1,374,694	1,446,922	1,060,986
Liabilities				
Due to Other Governments	1,133,214	1,374,694	1,446,922	1,060,986
Total Liabilities	1,133,214	1,374,694	1,446,922	1,060,986
Auto License and Use Tax				
Assets				
Cash and Pooled Investments	1,539,523	18,493,343	18,484,855	1,548,011
Total Assets	1,539,523	18,493,343	18,484,855	1,548,011
Liabilities				
Due to Other Governments	1,539,523	18,493,343	18,484,855	1,548,011
Total Liabilities	\$ 1,539,523	\$ 18,493,343	\$ 18,484,855	\$ 1,548,011
	,000,000			

(Continued)

•

	Balance			Balance
	July 1,	Addi-	Deduc-	June 30,
CMC Turining	2006	tions	tions	2007
EMS Training Assets				
Cash and Pooled Investments	\$ 369	\$ 9,706	\$ 9,706	\$ 369
Due from Other Governments	¢ 000 9,337	φ 0,100	9,337	φ 000
Total Assets	9,706	9,706	19,043	369
Liabilities				
Accounts Payable	9,706	-	9,706	-
Due to Other Governments	-	9,706	9,337	369
Total Liabilities	9,706	9,706	19,043	369
Joint Disaster				
Assets				
Cash and Pooled Investments	84,804	1,175,568	1,260,372	-
Accounts Receivable	1,046	4,550	1,046	4,550
Due from Other Governments	711	382,336	711	382,336
Total Assets	86,561	1,562,454	1,262,129	386,886
Liabilities				
Accounts Payable	51,315	157,613	51,315	157,613
Due to Other Governments	13,281	1,382,138	1,188,849	206,570
Compensated Absences	14,940	16,423	14,940	16,423
Salaries and Benefits Payable	7,025	6,280	7,025	6,280
Total Liabilities	86,561	1,562,454	1,262,129	386,886
Bankruptcy Fund				
Assets				
Cash and Pooled Investments	6,016		-	6,016
Total Assets	6,016	-		6,016
Liabilities				
Due to Other Governments	6,016		-	6,016
Total Liabilities	6,016	· · · · · · · · · · · · · · · · · · ·		6,016
Drainage Districts Assets				
Cash and Pooled Investments	305,666	312,090	220,436	397,320
Assessments Receivable	269,296	261,292	269,296	261,292
Accrued Interest	4,099	8,718	4,099	8,718
Fotal Assets	579,061	582,100	493,831	667,330
Liabilities				
Accounts Payable	-	3,785	-	3,785
Jue to Other Governments	579,061	578,315	493,831	663,545
Fotal Liabilities	\$ 579,061	\$ 582,100	\$ 493,831	\$ 667,330

		Balance July 1, 2006		Addi-		Deduc-		Balance June 30, 2007
Draw and a Tay		2006		tions		tions		2007
Property Tax Assets								
Cash and Pooled Investments	\$	152	\$	11,739	\$	11,729	\$	162
Property Tax Receivable	ψ	78	Ψ	46	Ψ	78	Ψ	46
Future Property Tax Receivable		11,748		10,356		11,748		10,356
Total Assets		11,978		22,141		23,555	<u> </u>	10,564
Liabilities								
Due to Other Governments		11,978		22,141		23,555		10,564
Total Liabilities	·	11,978		22,141	• •••••	23,555		10,564
			<u> </u>					
Unclaimed Property Assets								
Cash and Pooled Investments		2 747						3,747
Total Assets		3,747			-			3,747
		0,717	<u></u>	·····				0,117
Liabilities								
Due to Other Governments		3,747		-				3,747
Total Liabilities		3,747		-				3,747
Condemnation								
Assets								
Cash and Pooled Investments		8,662		-		-		8,662
Accounts Receivable		-		160		-		160
Total Assets		8,662		160		-		8,822
Liabilities								
Due to Other Governments		8,662		160		-		8,822
Total Liabilities		8,662		160				8,822
Tax Sale								
Assets								
Cash and Pooled Investments		39,403		2,591,421		2,590,055		40,769
Total Assets	<u></u>	39,403		2,591,421		2,590,055	·	40,769
Liabilities			<u> </u>			<u></u>	<u></u>	···· · · · · · · · · · · · · · · · · ·
Due to Other Governments		39,403		2,591,421		2,590,055		40,769
Total Liabilities		39,403	-\$	2,591,421	\$	2,590,055	\$	40,769
			¥					

(Continued)

······		Balance						Balance
		July 1,		Addi-		Deduc-	,	June 30,
		2006		tions		tions		2007
Emergency 911 Assets								
Cash and Pooled Investments	\$	258,761	\$	660,862	\$	560,397	\$	359,226
Accounts Receivable	φ	129,677	φ	100,332	Φ	129,677	φ	100,332
Accrued Interest		309		317		309		317
Total Assets		388,747	·······	761,511		690,383		459,875
Total / tobolo						000,000		400,070
Liabilities								
Accounts Payable		-		1,260		-		1,260
Due to Other Governments		388,747		760,251		690,383		458,615
Total Liabilities		388,747		761,511		690,383		459,875
		<u></u>						
Loan Com Tax								
Assets								
Cash and Pooled Investments		-		10,465		10,465		-
Total Assets		-		10,465		10,465		-
					•			
Liabilities								
Due to Other Governments		+		10,465		10,465		-
Total Liabilities		-		10,465		10,465		-
Future Tax Payment								
Assets								
Cash and Pooled Investments		662,464		817,011		784,537		694,938
Total Assets	<u>.</u>	662,464	 	817,011		784,537		694,938
(<u>1 - 1 1141</u>								
Liabilities		000 404		047 044		704 507		004.000
Due to Other Governments Total Liabilities		662,464	•	817,011 817,011		784,537		<u>694,938</u> 694,938
10tal Elabilities	.	002,404		017,011	<u></u>	704,007		034,330
DNR Licenses								
Assets								
Cash and Pooled Investments		18,730		341,977		314,672		46,035
Total Assets	·······	18,730	·····	341,977		314,672	•	46,035
			<u></u>					10,000
Liabilities								
Due to Other Governments		18,730		341,977		314,672		46,035
Total Liabilities	\$	18,730	\$	341,977	\$	314,672	\$	46,035
	т т	·····	<u> </u>		<u> </u>	·····		,

(Continued)

	Balance July 1,	 Addi-		Deduc-		Balance lune 30,
A	2006	tions		tions	2007	
Courthouse Foundation Assets						
Cash and Pooled Investments	\$ 19,914	\$ 2,788	\$	-	\$	22,702
Accounts Receivable	94	-		94		-
Accrued Interest	563	58		563		58
Total Assets	 20,571	 2,846		657		22,760
Liabilities						
Trusts Payable	20,571	2,846		657		22,760
Total Liabilities	 20,571	 2,846		657		22,760
Recorder Electronic Fees Assets						
Cash and Pooled Investments	1,640	19,945		16,412		5,173
Total Assets	 1,640	 19,945		16,412		5,173
Liabilities						
Due to Other Governments	1,640	19,945		16,412		5,173
Total Liabilities	 1,640	 19,945	······	16,412		5,173
SEAT Training Fund Assets						
Cash and Pooled Investments	-	183,708		179,117		4,591
Total Assets	 -	 183,708	······	179,117		4,591
Liabilities						
Due to Other Governments	-	183,708		179,117		4,591
Total Liabilities	 -	 183,708		179,117		4,591

	Balance			Balance
	July 1,	Addi-	Deduc-	June 30,
	2006	tions	tions	2007
Total All Agency Funds				
Assets				
Cash and Pooled Investments Receivables:	5,292,654	133,331,542	132,850,803	5,773,393
Property Tax	650,683	458,095	650,683	458,095
Future Property Tax	98,987,317	103,053,390	98,987,317	103,053,390
Accounts	133,780	108,278	133,780	108,278
Assessments	1,356,136	1,237,917	1,356,136	1,237,917
Interest	4,971	9,093	4,971	9,093
Due from Other Governments	10,048	382,336	10,048	382,336
Total Assets	106,435,589	238,580,651	233,993,738	111,022,502
Liabilities				
Accounts Payable	123,960	216,782	123,960	216,782
Due to Other Governments	106,206,647	238,145,940	233,643,358	110,709,229
Trusts Payable	22,579	147,664	144,017	26,226
Compensated Absences	66,390	54,656	66,390	54,656
Salaries and Benefits Payable	16,013	15,609	16,013	15,609
Total Liabilities	\$ 106,435,589	\$ 238,580,651	\$ 233,993,738	\$ 111,022,502


75

...

`...

COUNTY OF WOODBURY, IOWA Schedule of Revenues By Source and Expenditures By Function - All Governmental Funds For the Years Ended June 30, 2007, 2006, 2005, 2004

	 	odif	ied Accrual E	las		ting	
	2007		2006		2005		2004
Revenue:							
Property and other county tax	\$ 26,066,941	\$	24,245,709	\$	23,565,641	\$	22,595,491
Interest and penalty on property tax	581,589		352,502		330,145		312,619
Intergovernmental	16,162,639		15,857,143		14,909,456		14,939,630
Licenses and permits	53,216		43,625		76,309		45,399
Charges for services	1,931,126		1,958,853		2,095,478		1,896,565
Use of money and property	1,654,618		1,355,047		1,061,153		772,396
Miscellaneous	 339,207		522,366		550,243		752,558
Total Revenue	\$ 46,789,336	\$	44,335,245	\$	42,588,425	\$	41,314,658
Expenditures:							
Current operating:							
Public safety and legal services	\$ 11,190,623	\$	10,960,286	\$	10,040,910	\$	10,106,684
Physical health and social services	4,305,209		4,210,688		3,811,978		3,845,197
Mental health	11,470,835		9,832,736		9,868,766		9,023,345
County environment and education	1,796,918		1,680,315		1,548,295		2,025,344
Roads and transportation	6,618,403		6,382,421		5,691,363		5,812,026
Government services to residents	1,824,173		2,366,767		1,787,425		1,613,380
Administration	5,898,240		5,938,003		5,439,936		5,048,182
Non-program services	52,755		25,417		65,988		57,770
Capital projects	2,941,082		2,630,752		2,417,142		2,863,223
Debt service	 647,270		461,064		403,722		732,294
Total	\$ 46,745,508	\$	44,488,449	\$	41,075,525	\$	41,127,445



Statistical Section

WOODBURY COUNTY STATISTICAL SECTION


This part of Woodbury County's comprehensive annual financial report presents detailed information as a context for understanding what the information in the financial statements, note disclosures, and required supplementary information says about the government's overall financial health.

.

.

Contents:	Pages
Financial Trends	77-81
These schedules contain trend information to help the reader understand how the government's financial performance and well-being have changed over time.	
Revenue Capacity	82-92
These schedules contain information to help the reader assess the government's most significant local revenue source, the property tax.	
Debt Capacity	93-95
These schedules present information to help the reader assess the affordability of the government's current levels of outstanding debt and the government's ability to issue additional debt in the future.	
Demographic and Economic Information These schedules offer demographic and economic indicators to help the reader understand the environment within which the government's financial activities take place.	96-97
Operating Information	98-100
These schedules contain service and infrastructure data to help the reader understand how the information in the government's financial report relates to the services the government provides and the activities it performs.	

Sources: Unless otherwise noted, the information in these schedules is derived from the comprehensive annual reports for the relevant year.



COUNTY OF WOODBURY, IOWA Net Assets by Component

Last Seven Fiscal Years (accrual basis of accounting)

				Fiscal Year			
	2001	2002	2003	2004	2005	2006	2007
Governmental Activities/Primary Government							
Invested in capital assets, net of related debt	\$47,558,211	\$48,960,963	\$49,057,268	\$ 55,669,646	\$57,719,219	\$59,147,770	\$65,975,868
Restricted	126,377	135,461	97,454	224,409	222,050	237,878	255,086
Unrestricted	11,279,187	11,024,351	11,317,864	11,084,615	14,315,545	16,666,189	16,111,451
Total governmental activities net assets	\$58,963,775	\$60,120,775	\$60,472,586	\$66,978,670	\$72,256,814	\$76,051,837	\$82,342,405

Note: Accrual-basis financial information for Woodbury County as a whole is available back to 2001 only, the year GASB Statement 34 was implemented.

.

COUNTY OF WOODBURY, IOWA Changes in Net Assets Last Seven Fiscal Years (accrual basis of accounting)

. . .

				Fiscal Year			
	2001	2002	2003	2004	2005	2006	2007
Expenses							
Governmental activities/Primary Government:							
Public safety and legal services	\$ 8,673,471	\$ 9,494,453	\$ 9,575,098	\$ 10,281,820	\$ 10,201,045	\$ 10,559,183	\$ 11,591,421
Physical health and social services	3,668,234	3,800,481	3,997,749	3,897,076	3,887,603	3,937,820	4,531,985
Mental health	8,938,930	8,737,011	8,678,503	8,984,380	9,861,072	9,751,972	11,478,487
County environment and education	1,677,648	1,441,867	1,379,108	1,505,262	1,637,038	1,935,035	2,035,279
Roads and transportation	3,134,592	5,460,997	8,557,908	7,209,753	7,124,922	7,147,147	8,875,077
Government services to residents	5,143,638	4,384,385	5,397,565	1,968,016	1,823,079	1,714,461	2,003,211
Administration	3,790,819	4,886,173	5,838,111	5,015,906	5,023,092	6,081,890	6,052,674
Non-program	-	-	-	57,770	65,988	25,417	52,755
Capital projects	-	-	-	336,157	501,522	-	· -
Unallocated depreciation expense	2,728,033	481,408	183,624	219,455	237,215	249,616	254,629
Interest on long-term debt	135,877	69,154	81,684	75,228	70,173	69,166	79,426
	A REAL PROPERTY AND A REAL			A			and the second sec
Total governmental activities expenses	\$ 37,891,242	\$ 38,755,929	\$ 43,689,350	\$ 39,550,823	\$ 40,432,749	\$ 41,471,707	\$ 46,954,944
Total governmental activities expenses Program Revenues Governmental activities/Primary Government: Charges for services:	\$ 37,891,242	<u>\$ 38,755,929</u>	<u>\$ 43,689,350</u>	<u>\$ 39,550,823</u>	<u>\$ 40,432,749</u>	<u>\$ 41,471,707</u>	<u> </u>
Program Revenues Governmental activities/Primary Government:	\$ <u>37,891,242</u> \$ <u>519,366</u>				\$ 40,432,749 \$ 1,239,490	\$ 41,471,707 \$ 1,266,185	
Program Revenues Governmental activities/Primary Government: Charges for services:					<u></u>		
Program Revenues Governmental activities/Primary Government: Charges for services: Public safety and legal services		\$ 401,344	\$ 414,682		<u></u>		
Program Revenues Governmental activities/Primary Government: Charges for services: Public safety and legal services Physical health and social services	\$ 519,366	\$ 401,344 14,120	\$ 414,682 45,634	\$ 666,194	\$ 1,239,490 -	\$ 1,266,185	\$ 1,304,267
Program Revenues Governmental activities/Primary Government: Charges for services: Public safety and legal services Physical health and social services Mental health	\$ 519,366 - 4,159	\$ 401,344 14,120 87,575	\$ 414,682 45,634 34,187	\$ 666,194 - 	\$ 1,239,490 - 144,469	\$ 1,266,185 77,409	\$ 1,304,267 - 6,364
Program Revenues Governmental activities/Primary Government: Charges for services: Public safety and legal services Physical health and social services Mental health County environment and education	\$ 519,366 - 4,159 102,443	\$ 401,344 14,120 87,575 6,535	\$ 414,682 45,634 34,187 59,139	\$ 666,194 	\$ 1,239,490 - 144,469 289,336	\$ 1,266,185 77,409 317,200	\$ 1,304,267 - 6,364 284,383
Program Revenues Governmental activities/Primary Government: Charges for services: Public safety and legal services Physical health and social services Mental health County environment and education Roads and transportation	\$ 519,366 - 4,159 102,443 2,380	\$ 401,344 14,120 87,575 6,535 2,945	\$ 414,682 45,634 34,187 59,139 14,317	\$ 666,194 30,574 31,415 3,965	\$ 1,239,490 - 144,469 289,336 14,579	\$ 1,266,185 77,409 317,200 395,733	\$ 1,304,267 - 6,364 284,383 104,569
Program Revenues Governmental activities/Primary Government: Charges for services: Public safety and legal services Physical health and social services Mental health County environment and education Roads and transportation Government services to residents	\$ 519,366 - 4,159 102,443 2,380	\$ 401,344 14,120 87,575 6,535 2,945 3,198,616	\$ 414,682 45,634 34,187 59,139 14,317 4,900,464	\$ 666,194 30,574 31,415 3,965 1,366,468	\$ 1,239,490 - 144,469 289,336 14,579 1,284,678	\$ 1,266,185 77,409 317,200 395,733 1,407,589	\$ 1,304,267 - 6,364 284,383 104,569 1,322,210
Program Revenues Governmental activities/Primary Government: Charges for services: Public safety and legal services Physical health and social services Mental health County environment and education Roads and transportation Government services to residents Administration	\$ 519,366 - 4,159 102,443 2,380	\$ 401,344 14,120 87,575 6,535 2,945 3,198,616	\$ 414,682 45,634 34,187 59,139 14,317 4,900,464	\$ 666,194 30,574 31,415 3,965 1,366,468 101,596 17,991	\$ 1,239,490 - 144,469 289,336 14,579 1,284,678 288,684	\$ 1,266,185 77,409 317,200 395,733 1,407,589	\$ 1,304,267 - 6,364 284,383 104,569 1,322,210
Program Revenues Governmental activities/Primary Government: Charges for services: Public safety and legal services Physical health and social services Mental health County environment and education Roads and transportation Government services to residents Administration Capital projects	\$ 519,366 - 4,159 102,443 2,380 3,195,340 - -	\$ 401,344 14,120 87,575 6,535 2,945 3,198,616 140,855	\$ 414,682 45,634 34,187 59,139 14,317 4,900,464 84,514	\$ 666,194 30,574 31,415 3,965 1,366,468 101,596 17,991	\$ 1,239,490 - 144,469 289,336 14,579 1,284,678 288,684 19,011	\$ 1,266,185 77,409 317,200 395,733 1,407,589 176,678	\$ 1,304,267 6,364 284,383 104,569 1,322,210 169,612

Net (Expense)/Revenue Governmental activities/Primary Government:

<u>\$ (23,101,351)</u> <u>\$ (23,021,890)</u> <u>\$ (23,872,683)</u> <u>\$ (22,473,757)</u> <u>\$ (20,703,982)</u> <u>\$ (22,892,340)</u> <u>\$ (22,747,146)</u>

General Revenues and Other Changes in Net Assets Governmental activities/Primary Government:

Property taxes	\$ 16,922,454	\$ 18,867,421	\$ 19,359,897	\$ 20,589,955	\$ 21,489,151	\$ 22,104,007	\$ 23,490,312
Interest and penalties on taxes	299,357	368,495	307,530	312,619	330,145	352,502	581,589
State tax credits	963,762	987,762	1,252,391	820,673	859,791	836,919	846,949
Local option sales tax	1,777,320	1,645,400	1,916,876	1,690,441	1,800,634	1,816,042	2,164,810
Gambling taxes	252,329	268,059	276,417	295,667	294,656	370,525	363,807
Unrestricted intergovernmental revenues	1,645,407	484,152	148,713	129,621	97,230	27,363	28,905
Unrestricted investment earnings	1,347,984	919,803	778,689	775,969	602,783	955,395	1,337,172
Proceeds from sale of non-capitalized assets	-	-	-	-	92,500	-	-
Gain on sale of assets	-	-	-	+	125,842	-	-
Miscellaneous	835,102	637,798	183,981	702,964	289,394	224,610	224,170
Total governmental activities/Primary Government	\$ 24,043,715	\$ 24,178,890	\$ 24,224,494	\$ 25,317,909	\$ 25,982,126	\$ 26,687,363	\$ 29,037,714
Change in Net Assets Government activities/Primary Government	\$ 942,364	\$ 1,157,000	\$ 351,811	\$ 2,844,152	\$ 5,278,144	\$ 3,795,023	\$ 6,290,568

Note: Accrual-basis financial information for Woodbury County as a whole is only available back to 2001, the year GASB Statement 34 was implemented.

COUNTY OF WOODBURY, IOWA Fund Balances, Governmental Funds Last Ten Fiscal Years (modified accrual basis of accounting)

					_Fisca	l Year				
	1998	1999	2000	2001	2002	2003	2004	2005	2006	2007
General Fund Reserved Unreserved	\$	\$		\$	\$	\$ 7,857 4,142,838	\$	\$ 7,857 5,470,535	\$	\$
Total General Fund	\$ 5,591,268	\$ 4,472,319	\$ 4,448,701	\$ 5,052,406	\$ 4,721,812	<u>\$ 4,150,695</u>	\$ 3,484,730	\$ 5,478,392	\$ 5,375,281	\$ 6,374,908
All Other Governmental Funds Reserved Unreserved for:	\$ 1,674,067			\$ 1,172,047	\$ 1,126,112		\$ 1,629,683	\$ 1,410,720	\$ 1,304,120	\$ 1,778,998
Special Revenue Capital Projects	4,772,117	-	-	4,589,148	4,662,592	5,608,981 (87,409)			7,925,741 509,191	6,954,060 48,549
Permanent Fund	36,821	36,821	36,821	39,793	37,407	31,128	31,347	31,946	33,220	34,866
Total All Other Governmental Funds	\$ 6,483,005	<u>\$ 6,346,000</u>	\$ 6,401,352	\$ 5,800,988	\$ 5,826,111	\$ 6,845,195	\$ 7,762,820	<u>\$ 9,022,365</u>	\$ 9,772,272	<u>\$ 8,816,473</u>
Total Governmental Funds Reserved Unreserved for:	\$ 1,681,925	\$ 1,553,919	\$ 1,401,920	\$ 1,179,904	\$ 1,133,969	\$ 1,300,352	\$ 1,637,540	\$ 1,418,577	\$ 1,304,120	\$ 1,778,998
General Fund Special Revenue Capital Projects	5,583,410 4,772,117					4,142,838 5,608,981 (87,409	3,476,873 6,306,858 (205,068)	5,470,535 7,579,699	5,375,281 7,925,741 509,191	6,374,908 6,954,060 48,549
Permanent Fund	36,821	36,821	36,821	39,793	37,407	31,128	31,347	31,946	33,220	34,866
Total Governmental Funds	\$ 12,074,273	\$ 10,818, <u>319</u>	\$ 10,850,053	\$ <u>10,</u> 853,394	\$ 10,547,923	\$ 10,995,890	\$ 11,247,550	\$ 14,500,757	\$ 15,147,553	\$ 15,191,381

COUNTY OF WOODBURY, IOWA

Changes in Fund Balances, Governmental Funds Last Ten Fiscal Years (modified accrual basis of accounting)

	Fiscal Year									
_	1998	1999	2000	2001	2002	2003	2004	2005	2006	2007
Revenues										
Property and other county tax	\$ 15,508,379 \$	16,485,601	\$ 15,691,970 \$	16,915,077	\$ 18,854,815 \$	\$ 19,277,192 \$	22,595,491	\$ 23,565,641 \$	24,245,709	\$ 26,066,941
Interest and Penalties on property tax	218,222	244,714	233,993	299,357	368,495	307,530	312,619	330,145	352,502	581,589
intergovernmental	16,378,267	16,584,675	16,167,235	15,439,337	15,267,422	17,632,104	14,939,630	14,909,456	15,857,143	16,162,639
Licenses and permits	383,660	111,360	307,619	269,731	28,500	53,810	45,399	76,309	43,625	53,216
Charges for services	1,482,003	1,421,490	1,686,566	1,734,386	2,677,802	1,914,669	1,896,565	2,095,478	1,958,853	1,931,126
Use of money and property	950,011	1,087,010	1,094,603	1,210,920	835,421	712,463	772,396	1,061,153	1,355,047	1,654,618
Miscellaneous	674,964	2,416.486	4 <u>17,526</u>	827,333	802,639	644,291	752,558	550,243	522,366	339,207
Total Revenue	35,595,506	38,351,336	35,599,512	36,696,141	38,835,094	40,542,059	41,314,658	42,588,425	44,335,245	46,789,336
Expenditures										
Public safety and legal services	6,754,998	8,182,826	7,394,607	8,817,260	9,271,959	9,218,087	10,106,684	10,040,910	10,960,286	11,190,623
Physical health and social services	5,759,057	3,581,161	5,938,909	3,668,234	3,787,406	3,950,349	3,845,197	3,811,978	4,210,688	4,305,209
Mental health	7,400,655	7,777,431	7,056,629	8,938,930	8,732,958	8,674,850	9,023,345	9,868,766	9,832,736	11,470,835
County environment and education	1,042,144	1,241,286	1,223,125	1,370,069	1,339,882	1,226,646	2,025,344	1,548,295	1,680,315	1,796,918
Roads and transportation	4,312,855	4,856,049	5,133,076	5,746,097	5,531,533	5,303,890	5,812,026	5,691,363	6,382,421	6,618,403
Government services to residents	1,197,073	1,397,378	1,374,611	1,433,589	1,557,913	1,593,758	1,613,380	1,787,425	2,366,767	1,824,173
Administration	2,872,503	4,143,102	4,174,611	3,868,931	4,433,185	4,985,309	5,048,182	5,439,936	5,938,003	5,898,240
Non-program	182,325	48,130	263,850	8,460	-,-00,100	+,000,000	57,770	65,988	25,417	52,755
Capital projects	4,801,361	4,878,177	3,535,337	1,094,327	3,802,429	5,373,398	2,863,223	2,417,142	2,630,752	2,941,082
Debt service:	4,001,007	4,010,111	0,000,001	1,004,027	0,002,420	0,070,000	2,000,220	2,417,142	2,000,102	2,341,002
Principal	1,540,234	1.801.000	1,601,000	1,621,320	375,136	474,143	653,350	332,768	400.000	560,000
Interest	273,533	187,527	212,585	125,283	58,464	93,410	78,944	70,954	61,064	87,270
Total expenditures	36,136,738	38,094,067	37,908,340	36,692,500	38,890,865	40,893,840	41,127,445	41,075,525	44,488,449	46,745,508
Excess of revenues over (under) expenditures	(541,232)	257,269	(2,308,828)	3,641	(55,771)	(351,781)	187,213	1,512,900	(153,204)	
Other Financing Sources (Uses)										
Proceeds from issuance of bonds		_	800.000	_	_	800,000		800,000	800,000	
Discounts on bonds issued		_	000,000		_	000,000	_	(3,157)	000,000	-
Proceeds from sale of capital assets	-	-	-	-	-	-	-	236,000	-	
Transfers in	-	1,350,418	4,432,173	- 900,815	- 1,502,212	1 664 270	1,361,093	1,339,061	885,847	979,563
Transfers out	(9,454)	(1,350,418)	4,432,173 {4,432,173)	(900,815)	(1,752,212)	1,664,378 (1,664,630)	(1,361,093)	(1,339,061)	(885,847)	
	(9,454)	(1,350,416)	800,000	(900,815)	(250,000)	799,748	(1,301,093)	1,032,843	(860,047) 800,000	(979,563)
Total other financing sources (uses)	(9,454)		800,000		(250,000)	199,140		1,032,045	800,000	
Net change in fund balance	\$ (550,686) \$	257,269	\$ (1,508,828) \$	3,641	\$ (305,771)	\$ 447,967	\$ 187,213	\$ 2,545,743 \$	646,796	\$ 43,828
Debt services as a percentage of noncapital										
expenditures	5.79%	5.99%	5.28%	4.91%	1.24%	1.60%	1.91%	1.04%	1.10%	5 1.48%

COUNTY OF WOODBURY, IOWA Assessed and Taxable Value of Taxable Property Last Ten Fiscal Years

	Real Pr	operty	Utilities				
	Taxable	Assessed	Taxable	Assessed			
Fiscal Year	Value	Value (1)	Value	Value (1)			
1996-97	\$ 1,851,543,684	\$ 2,557,472,817	\$ 414,396,870	\$ 414,659,789			
1997-98	1,840,960,907	2,603,125,311	476,909,793	476,909,793			
1998-99	2,019,963,653	3,032,444,615	493,745,979	493,831,911			
1999-00	2,137,113,985	3,082,888,376	452,161,145	452,161,145			
2000-01	2,225,609,691	3,271,523,515	406,766,276	414,972,768			
2001-02	2,347,104,650	3,653,826,501	414,355,058	424,318,776			
2002-03	2,361,480,498	3,568,462,321	412,418,813	412,418,813			
2003-04	2,423,083,512	3,612,953,938	427,304,116	427,304,116			
2004-05	2,350,482,046	3,659,429,827	419,533,795	417,298,056			
2005-06	2,418,587,905	3,719,089,212	384,948,877	420,225,599			
2006-07	2,536,790,541	4,022,369,837	400,322,060	458,126,041			

(1) Assessed value equals estimated actual value.

Source: Woodbury County Auditor's Office

	Ratio of Taxable to	Tax Increment Financing
Assessed	Assessed	District
Value (1)	Value	Values
,972,132,606	76.2%	\$ 149,079,954
,080,035,104	75.3%	188,134,788
,526,276,526	71.3%	275,937,804
,535,049,521	73.2%	262,828,414
,686,496,283	71.4%	271,311,462
,078,145,277	67.7%	284,542,373
,980,881,134	69.7%	299,670,045
,040,258,054	70.5%	267,861,080
076,727,883	67.9%	319,579,762
139,314,811	67.7%	240,037,774
480,495,878	65.6%	318,711,679
	Assessed Value (1) ,972,132,606 ,080,035,104 ,526,276,526 ,535,049,521 ,686,496,283 ,078,145,277 ,980,881,134 ,040,258,054 ,076,727,883 ,139,314,811 480,495,878	Assessed Value (1)Taxable to Assessed Value,972,132,606 ,080,035,10476.2% Value,972,132,606 ,080,035,10476.2% Value,972,132,606 ,080,035,10476.2% 75.3% 75.3% ,535,049,521,535,049,521 ,535,049,52173.2% 73.2% ,686,496,283,686,496,283 ,686,496,28371.4% 9.7% ,078,145,277,078,145,277 ,980,881,13469.7% 69.7% ,040,258,054,076,727,883 ,076,727,88367.9% 67.7%

•

.

•

COUNTY OF WOODBURY, IOWA Property Tax Rates per \$1,000 Taxable Valuation-All Direct and Overlapping Governments Last Ten Fiscal Years

					······			
				Cities				
		Sioux City						
		Sergeant	Lawton-			Correction-		
	Sioux City	Bluff	Bronson	Anthon	Bronson	ville	Cushing	Danbury
2006-07								
City	18.25452	18.25452	18.25452	2.58569	9.23079	7.96205	8.72671	6.53549
Area 12 ~ WIT	0,70282	0.70282	0.70282	0.70282	0.70282	0.70282	0.70282	0.70282
School District	16.76848	14.05184	14.50661	13.90063	14.50661	13.97438	13.97438	13.93889
State	0.00400	0.00400	0.00400	0.00400	0.00400	0.00400	0.00400	0.00400
Ag Extension	0.05134	0.05134	0.05134	0.05134	0.05134	0.05134	0.05134	0.05134
Assessor (1)	0.48714	0.48714	0.48714	0.47872	0.47872	0.47872	0.47872	0.47872
County	7.77784	7.77784	7.77784	7.77784	7.77784	7.77784	7.77784	7.77784
Total Levy	44.04614	41.3295	41.78427	25.50104	32.75212	30.95115	31.71581	29.4891
Ratio of Woodbury								
County to Totals	17.658%	18.819 <u>%</u>	18.614%	30.500%	23.748%	25.129%	24.524%	26.375%
2005-06								
City	17.97073	17.97073	17.97073	2.58971	9.82632	7,92160	8.10000	6.00104
Area 12 - WIT	0.69873	0.69873	0.69873	0.69873	0.69873	0.69873	0.69873	0.69873
School District	17.49975	13.09655	14.46679	13.73622	14.46679	15.29650	15.29650	13.6581
State	0.00400	0.00400	0.00400	0.00400	0.00400	0.00400	0.00400	0.00400
Ag Extension	0.05377	0.05377	0.05377	0.05377	0.05377	0.05377	0.05377	0.05377
Assessor (1)	0.42649	0.42649	0.42649	0.52847	0.52847	0.52847	0.52847	0.52847
County	7.69141	7.69141	7.69141	7.69141	7.69141	7.69141	7.69141	7.69141
Total Levy	44.34488	39.94168	41.31192	25.30231	33.26949	32.19448	32.37288	28.63557
Ratio of Woodbury		00.04100	41.01102	20.00201	00.20040	02.13440	02.07200	2.0.00001
County to Totals	17.345%	19.257%	18.618%	30.398%	23.119%	23.890%	23.759%	26.860%
obuility to Totalo		10.201 /0	10.01070		20111070			
0004.05								
2004-05		·		A = / / AA				
City	17.78712	17.78712	17.78712	2.51489	9.85913	7.79902	9.12717	5.63206
Area 12 - WIT	0.57204	0.57204	0.57204	0.57204	0.57204	0.57204	0.57204	0.57204
School District	17.01647	12.50354	14.75085	13.88487	14.75085	15.68581	15.68581	13.55230
State	0.00400	0.00400	0.00400	0.00400	0.00400	0.00400	0.00400	0.00400
Ag Extension	0.05442	0.05442	0.05442	0.05442	0.05442	0.05442	0.05442	0.05442
Assessor (1)	0.43134	0.43134	0.43134	0.53651	0.53651	0.53651	0.53651	0.53651
County	7.65983	7.65983	7.65983	7.65983	7.65983	7.65983	7.65983	7.65983
Total Levy	43.52522	39.01229	41.25960	25.22656	33.43678	32.31163	33.63978	28.01116
Ratio of Woodbury								
County to Totals	17.599%	19.634%	18.565%	30.364%	22.908%	23.706%	22.770%	27.346%
2003-04								
City	16.43302	16.43302	16.43302	5.03061	8.10000	7.71406	8.10000	5.73555
Area 12 - WIT	0.54141	0.54141	0.54141	0.54141	0.54141	0.54141	0.54141	0.54141
School District	16,15094	12.48719	13.74153	12.79993	13.74153	14.80987	14.80987	12.69501
State	0.00400	0.00400	0.00400	0.00400	0.00400	0.00400	0.00400	0.00400
Ag Extension	0.05262	0.05262	0.05262	0.05262	0.05262	0.05262	0.05262	0.05262
Assessor (1)	0.58235	0.58235	0.58235	0.36902	0.36902	0.36902	0.36902	0.36902
County	7,10894	7.10894	7.10894	7.10894	7.10894	7.10894	7.10894	7.10894
Total Levy	40.87328	37.20953	38.46387	25.90653	29.91752	30.59992	30.98586	26.50655
Ratio of Woodbury		10.10-01	40.4000	07.44464	00 7000/	00.0000	00.04004	00.0000
County to Totals	17.393%	19.105%	18.482%	27.441%	23.762%	23.232%	22.943%	26.820%

			Cit	ies				
Hornick	Lawton	Moville	Oto	Pierson	Salix	Sergeant Bluff	Sloan	Smithland
8.08823	8.69398	10.13791	8.10000	16.96015	8.10000	11.43009	9.09165	8.08688
0.70282	0.70282	0.70282	0.70282	0.70282	0.70282	0.70282	0.70282	0.70282
12.68504	14.50661	14.32941	13.90063	16.58345	12.68504	14.05184	12.68504	12.68504
0.00400	0.00400	0.00400	0.00400	0.00400	0.00400	0.00400	0.00400	0.00400
0.05134	0.05134	0.05134	0.05134	0.05134	0.05134	0.05134	0.05134	0.05134
0.47872	0.47872	0.47872	0.47872	0.47872	0.47872	0.47872	0.47872	0.47872
7.77784	7.77784	7.77784	7.77784	7.77784	7.77784	7.77784	7.77784	7.77784
29.78799	32.21531	33.48204	31.01535	42.55832	29.79976	34.49665	30.79141	29.78664
26.111%	24.143%	23.230%	25.077%	18.276%	26.100%	22.547%	25.260%	26.112%
7.98269	9.03990	8,10000	8.10000	16.27667	8.10000	11.54978	8.10000	8.09152
0.69873	0.69873	0.69873	0.69873	0.69873	0.69873	0.69873.	0.69873	0.69873
14.24156	14.46679	14.88721	13.73622	15.96930	14.24156	13.09655	14.24156	14.24156
0.00400	0.00400	0.00400	0.00400	0.00400	0.00400	0.00400	0.00400	0.00400
0.05377	0.05377	0.05377	0.05377	0.05377	0.05377	0.05377	0.05377	0.05377
0.52847	0.52847	0.52847	0.52847	0.52847	0.52847	0.52847	0.52847	0.52847
7.69141	7.69141	7.69141	7.69141	7.69141	7.69141	7.69141	7.69141	7.69141
31.20063	32.48307	31.96359	30.81260	41.22235	31.31794	33.62271	31.31794	31.30946
24.651%	23.678%	24.063%	24.962%	18.658%	24.559%	22.876%	24.559%	24.566%
7.99182	9.22985	8.10000	8.10000	15.84826	8.09927	11.09292	8.09988	8.09937
0.57204	0.57204	0.57204	0.57204	0.57204	0.57204	0.57204	0.57204	0.57204
15.48845	14.75085	14.87324	13.88487	15.81554	15.48845	12,50354	15.48845	15.48845
0.00400	0.00400	0.00400	0.00400	0.00400	0.00400	0.00400	0.00400	0.00400
0.05442	0.05442	0.05442	0.05442	0.05442	0.05442	0.05442	0.05442	0.05442
0.53651	0.53651	0.53651	0.53651	0.53651	0.53651	0.53651	0.53651	0.53651
7.65983	7.65983	7.65983	7.65983	7.65983	7.65983	7.65983	7.65983	7.65983
32.30707	32.80750	31.80004	30.81167	40.49060	32.41452	32,42326	32.41513	32.41462
23.709%	23.348%	24.087%	24.860%	18.918%	23.631%	23.624%	23.630%	23.631%
8.10000	8.10000	8.10000	8.10000	15.26126	8.10000	10.89098	8.09963	7.43673
0.54141	0.54141	0.54141	0.54141	0.54141	0.54141	0.54141	0.54141	0.54141
13.88538	13.74153	13.30994	12.79993	13.77779	13.88538	12.48719	13.88538	13.88538
0.00400	0.00400	0.00400	0.00400	0.00400	0.00400	0.00400	0.00400	0.00400
0.05262	0.05262	0.05262	0.05262	0.05262	0.05262	0.05262	0.05262	0.05262
0.36902	0.36902	0.36902	0.36902	0.36902	0.36902	0.36902	0.36902	0.36902
7.10894	7.10894	7.10894	7.10894	7.10894	7.10894	7.10894	7.10894	7.10894
30.06137	29.91752	29.48593	28.97592	37.11504	30.06137	31.45416	30.06100	29.39810
23.648%	23.762%	24.110%	24.534%	19.154%	23.648%	22.601%	23.648%	24.182%

COUNTY OF WOODBURY, IOWA Property Tax Rates per \$1,000 Taxable Valuation-All Direct and Overlapping Governments (Continued) Last Ten Fiscal Years

				Cities				
		Sioux City						
		Sergeant	Lawton-			Correction-		
	Sioux City	Bluff	Bronson	Anthon	Bronson	ville	Cushing	Danbury
2002-03								
City	16.00121	16.00121	16.00121	5.04262	7.83618	6.56092	7.78231	5.61288
Area 12 - WIT	0.94432	0.94432	0.94432	0.94432	0.94432	0.94432	0.94432	0.94432
School District	15.77004	12.87481	13.14890	12.00936	13.14890	13.92765	13.92765	11.50909
State	0.00400	0.00400	0.00400	0.00400	0.00400	0.00400	0.00400	0.00400
Ag Extension	0.05407	0.05407	0.05407	0.05407	0.05407	0.05407	0.05407	0.05407
Assessor (1)	0.52006	0.52006	0.52006	0.39285	0.39285	0.39285	0.39285	0.39285
County	6.92037	6.92037	6.92037	6.92037	6.92037	6.92037	6.92037	6.92037
Total Levy	40.21407	37.31884	37.59293	25.36759	29.30069	28.80418	30.02557	25.43758
Ratio of Woodbury								
County to Totals	17.209%	18.544%	18.409%	27.280%	23.618%	24.026%	23,048%	27.205%
2001-02								
City	14.40583	14.40683	14.40683	5.24712	7.52391	6.89671	8.10000	5.10609
Area 12 - WIT	0.62121	0.62121	0.62121	0.62121	0.62121	0.62121	0.62121	0.62121
School District	14.43527	12.86012	14,18902	10.72085	14.18902	14.59437	14.59437	10.11545
State	0.00500	0.00500	0.00500	0.00500	0.00500	0.00500	0.00500	0.00500
Ag Extension	0.05432	0.05432	0.05432	0.05432	0.05432	0.05432	0.05432	0.05432
Assessor (1)	0.45003	0.45003	0.45003	0.45003	0.45003	0.45003	0.45003	0.45003
County	6.86754	6.86754	6.86754	6.86754	6.86754	6.86754	6.86754	6.86754
Total Levy	36.83920	35,26505	36.59395	23.96607	29.71103	29.48918	30.69247	23.21964
Ratio of Woodbury		00.20000	00.00000	20,00007	23.7 1100	20.40010	00.00247	20.21304
County to Totals	18.642%	19.474%	18.767%	28.655%	23.114%	23.288%	22.375%	29.576%
County to rotata	10.042.70	13.47476	10.70776	20.00078	2.0.11470	23.20078	22.37370	29.07076
2000-01:								
City	14.40724	14.40724	14.40724	5.45879	8.10000	7.81323	8.10000	4.94543
Area 12 - WIT	0.60985	0.60985	0.60985	0.60985	0.60985	0.60985	0.60985	0.60985
School District	14.69557	13.85137	14.92109	10.17437	14.92109	14.28511	14.28511	10.20892
State	0.00500	0.00500	0.00500	0.00500	0.00500	0.00500	0.00500	0.00500
Ag Extension	0.05698	0.05698	0.05698	0.05698	0.05698	0.05698	0.05698	0.05698
Assessor (1)	0.53943	0.53943	0.53943	0.60891	0.60891	0.60891	0.60891	0.60891
County	6.31704	6.31704	6.31704	6.31704	6.31704	6.31704	6.31704	6.31704
Total Levy	36.63111	35,78691	36.85663	23.23094	30.61887	29.69612	29.98289	22.75213
Ratio of Woodbury							*************************	
County to Totals	17.245%	17.652%	17.139%	27.192%	20.631%	21.272%	21.069%	27.765%
1000-00-								
1999-00: City	13.94690	13.94690	13 0/600	5 49506	8 10000	7 96490	8 10000	5.03341
City Area 12 - WIT	0.55951	0.55951	13.94690 0.55951	5.48506	8.10000	7.86480	8.10000	
School District	13.64809			0.55951	0.55951	0.55951 13.95076	0.55951	0.55951
		12.76388	14.63905	9.29959	14.63905 0.00500		13.95076	10.04426
State	0.00500	0.00500	0.00500	0.00500		0.00500	0.00500	0.00500
Ag Extension	0.05807	0.05807	0.05807	0.05807	0.05807	0.05807	0.05807	0.05807
Assessor (1)	0.52601	0.52601	0.52601	0.42119	0.42119	0.42119	0.42119	0.42119
County	6.27007	6.27007	6.27007	6.27007	6.27007	6.27007	6.27007	6.27007
Total Levy	35.01365	34.12944	36.00461	22.09849	30.05289	29.12940	29.36460	22.39151
Ratio of Woodbury County to Totals	17.908%	18.371%	17.415%	28.373%	20.863%	21.525%	21.352%	28.002%

			Citi	es				
						Sergeant		
Hornick	Lawton	Moville	Oto	Pierson	Salix	Bluff	Sloan	Smithland
				······				
7.62991	7.83103	9.71278	7.77795	14.66528	7.79675	8.99646	7.75284	7.32688
0.94432	0.94432	0.94432	0.94432	0.94432	0.94432	0.94432	0.94432	0.94432
12.85035	13.14890	13.38997	12.00936	13.12967	12.85035	12.87481	12.85035	12.8503
0.00400	0.00400	0.00400	0.00400	0.00400	0.00400	0.00400	0.00400	0.00400
0.05407	0.05407	0.05407	0.05407	0.05407	0.05407	0.05407	0.05407	0.0540
0.39285	0.39285	0.39285	0.39285	0.39285	0.39285	0.39285	0.39285	0.3928
6.92037	6.92037	6.92037	6.92037	6.92037	6.92037	6.92037	6.92037	6.9203
28.79587	29.29554	31.41836	28.10292	36.11056	28.96271	30.18688	28.91880	28.4928
24.033%	23.623%	22.027%	24.625%	19.164%	23.894%	22.925%	23.930%	24.288%
6.74718	8.10000	10.15526	8.10000	14.50504	8.10000	7.94889	8.09988	6.37534
0.62121	0.62121	0.62121	0.62121	0.62121	0.62121	0.62121	0.62121	0.6212
12.40780	14.18902	13.63426	10.72085	13.34784	12.40780	12.86012	12.40780	12.4078
0.00500	0.00500	0.00500	0.00500	0.00500	0.00500	0.00500	0.00500	0.0050
0.05432	0.05432	0.05432	0.05432	0.05432	0.05432	0.05432	0.05432	0.0543
0.45003	0.45003	0.45003	0.45003	0.45003	0.45003	0.45003	0.45003	0.45003
6.86754	6.86754	6.86754	6.86754	6.86754	6.86754	6.86754	6.86754	6.8675
27.15308	30.28712	31.78762	26.81895	35.85098	28.50590	28.80711	28.50578	26.7812
25.292%	22.675%	21.604%	25.607%	19.156%	24.092%	23.840%	24.092%	25.643%
6.81096	8.10000	8.09986	8.10000	9.55846	8.09302	7.44890	8.01419	6.74986
0.60985	0.60985	0.60985	0.60985	0.60985	0.60985	0.60985	0.60985	0.60985
11.35249	14.92109	13.70285	10.17437	12.28324	11.35249	13.85137	11.35249	11.35249
0.00500	0.00500	0.00500	0.00500	0.00500	0.00500	0.00500	0.00500	0.0050
0.05698	0.05698	0.05698	0.05698	0.05698	0.05698	0.05698	0.05698	0.0569
0.60891	0.60891	0.60891	0.60891	0.60891	0.60891	0.60891	0.60891	0.60891
6.31704	6.31704	6.31704	6.31704	6.31704	6.31704	6.31704	6.31704	6.31704
25.76123	30.61887	29.40049	25.87215	29.43948	27.04329	28.89805	26.96446	25.70013
24.521%	20.631%	21.486%	24.416%	21.458%	23.359%	21.860%	23.427%	24.580%
6.08211	8.10000	8.10001	8.10000	9.55849	8.09149	7.44522	7.80272	6.74631
0.55951	0.55951	0.55951	0.55951	0.55951	0.55951	0.55951	0.55951	0.55951
10.82237	14.63905	13.44953	9.29959	12.72397	10.82237	12.76388	10.82237	10.82237
0.00500	0.00500	0.00500	0.00500	0.00500	0.00500	0.00500	0.00500	0.00500
0.05807	0.05807	0.05807	0.05807	0.05807	0.05807	0.05807	0.05807	0.05807
0.42119	0.42119	0.42119	0.42119	0.42119	0.42119	0.42119	0.42119	0.42119
6.27007	6.27007	6.27007	6.27007	6.27007	6.27007	6.27007	6.27007	6.27007
24. 2 1832	30.05289	28.86338	24.71343	29.59630	26.22770	27.52294	25.93893	24.88252
25.890%	20.863%	21.723%	25.371%	21.185%	23.906%	22.781%	24.172%	25.199%

ï

COUNTY OF WOODBURY, IOWA Property Tax Rates per \$1,000 Taxable Valuation-All Direct and Overlapping Governments (Continued) Last Ten Fiscal Years

				Cities				
	··········	Sioux City	·· ·				· · · ·	
		Sergeant	Lawton-			Correction-		
 	Sioux City	Bluff	Bronson	Anthon	Bronson	ville	Cushing	Danbury
1998-99:								
City	13.98384	13.98384	13.98384	7.69809	8.10000	7.88715	8.10000	5.21091
Area 12 - WIT	0.59515	0.59515	0.59515	0.59515	0.59515	0.59515	0.59515	0.59515
School District	14.30640	13.08248	15.24642	12.87608	15.24642	12.65826	12.65826	10.33976
State	0.00500	0.00500	0.00500	0.00500	0.00500	0.00500	0.00500	0.00500
Ag Extension	0.05982	0.05982	0.05982	0.05982	0.05982	0.05982	0.05982	0.05982
Assessor (1)	0.46362	0.46362	0.46362	0.48579	0.48579	0.48579	0.48579	0.48579
County	6.11533	6.11533	6.11533	6.11533	6.11533	6.11533	6.11533	6.11533
Total Levy	35.52916	34.30524	36.46918	27.83526	30.60751	27.80650	28.01935	22.81176
Ratio of Woodbury								
County to Totals	17.212%	17.826%	16.768%	21.970%	19.980%	21.992%	21.825%	26.808%
1997-98:								
City	15.30439	15.30439	15.30439	8,73463	8.10000	8,96952	8,10000	5.35572
Area 12 - WIT	0,60796	0.60796	0.60796	0.60796	0.60796	0.60796	0.60796	0.60796
School District	15.21554	12.32057	15.41696	12.67197	15.41696	11.81840	11.81840	10.07731
State	0.00500	0.00500	0.00500	0.00500	0.00500	0.00500	0.00500	0.00500
Ag Extension	0.06487	0.06487	0.06487	0.06487	0.06487	0.06487	0.06487	0.06487
Assessor (1)	0.41087	0.41087	0.41087	0.51260	0.51260	0.51260	0.51260	0.51260
County	6.64317	6.64317	6.64317	6.64317	6.64317	6.64317	6.64317	6.64317
Total Levy	38.25180	35.35683	38.45322	29.24020	31.35056	28.62152	27.75200	23.26663
Ratio of Woodbury			***************************************					
County to Totals	17.367%	18.789%	17.276%	22.719%	21.190%	23.210%	23.938%	28.552%

(1) City assessor only for Sioux City while rest of Cities are by the County Assessor.

All tax rates are expressed in dollars per thousand of taxable values


Included in this report are all of the incorporated cities and towns within Woodbury County.

Not shown are the Rural Basic Fund of the County and the following taxing bodies over and above the cities listed:

a. 25 townships

Source: Woodbury County Auditor's Office

			Citi	es							
Sergeant											
Hornick	Lawton	Moville	Oto	Pierson	Salix	Bluff	Sloan	Smithland			
6.29456	8.10000	7.79999	8.10000	9.36209	7.92490	7.44522	7.79999	6.758			
0.59515	0.59515	0.59515	0.59515	0.59515	0.59515	0.59515	0.59515	0.595			
10.91035	15.24642	14.25197	12,87608	13.30233	10.91035	13.08248	10.91035	10.910			
0.00500	0.00500	0.00500	0.00500	0.00500	0.00500	0.00500	0.00500	0.005			
0.05982	0.05982	0.05982	0.05982	0.05982	0.05982	0.05982	0.05982	0.059			
0.48579	0.48579	0.48579	0.48579	0.48579	0.48579	0.48579	0.48579	0.485			
6.11533	6.11533	6.11533	6.11533	6.11533	6.11533	6.11533	6.11533	6.115			
24.46600	30.60751	29.31305	28.23717	29.92551	26.09634	27.78879	25.97143	24.930			
24.995%	19,980%	20.862%	21.657%	20.435%	23.434%	22.006%	23.546%	24.530			
5.84687	8.09993	7.80000	8.10000	9.21183	8.09707	6.84522	9.59998	6.758			
0.60796	0.60796	0.60796	0.60796	0.60796	0.60796	0.60796	0.60796	0.607			
11.64754	15.41696	14.27938	12.67197	12.96195	11.64754	12.32057	11.64754	11.647			
0.00500	0.00500	0.00500	0.00500	0.00500	0.00500	0.00500	0.00500	0.005			
0.06487	0.06487	0.06487	0.06487	0.06487	0.06487	0.06487	0.06487	0.064			
0.51260	0.51260	0.51260	0.51260	0.51260	0.51260	0.51260	0.51260	0.5120			
6.64317	6.64317	6.64317	6.64317	6.64317	6.64317	6.64317	6.64317	6.643			
25.32801	31.35049	29.91298	28.60557	30.00738	27.57821	26.99939	29.08112	26.239			
26.229%	21.190%	22,208%	23.223%	22.138%	24.088%	24.605%	22.844%	25.317			



,•

COUNTY OF WOODBURY, IOWA Principal Property Tax Payers Current Year and Eight Years Ago

		Fiscal Year 2007				· 1999		
		Account		% of Total		Assessed		% of Total
Taxpayer		Assessed Value	Rank	County Taxable Assessed Value		Assessed Value	Rank	County Taxable Assessed Value
Midamerican Energy	<u></u>	259,213,287	1	5.40%	\$		1	12.31%
Southern Hills Mall LLC		72,896,723	2	1.52%	•	55,971,700	2	2.16%
Lakeport Commons LLC		36,924,513	3	0.77%		-	-	0.00%
Wal-Mart Real Estate		27,738,738	4	0.58%		-	-	0.00%
Qwest Corp.		26,857,838	5	0.56%		22,830,449	3	0.88%
Interstate Power Co.		20,589,716	6	0.43%		10,259,410	10	0.40%
Davies Iowa Logistics		18,070,596	7	0.38%		-		0.00%
Northwestern Public Serv.		18,041,507	8	0.38%		19,843,439	4	0.77%
Handy LC		15,998,131	9	0.33%		-	-	0.00%
Klinger Properties		14,028,091	10	0.29%		18,222,538	5	0.70%
St. Lukes Medical Center		-	-	~		16,524,233	6	0.64%
IES Utilities		-	-	-		14,676,168	7	0.57%
Cargill Inc.		-	-	-		14,178,800	8	0.55%
American Telephone		-	-	-		12,292,714	9	0.47%
Total	\$	510,359,140	·	10.63%	\$	503,527,911		19.45%
				······································				


Note: Fiscal year 1999 was the earliest year for which information was available.

COUNTY OF WOODBURY, IOWA Property Tax Levies and Collections Last Ten Fiscal Years

Fiscal Year	Total Tax Levy (1)	Current Tax Collections	Percent of Levy Collected	Delinquent Tax Collections
1997-98	82,480,515	82,360,878	99.85%	208,634
1998-99	85,044,789	83,083,643	97.69%	164,610
1999-00	88,357,301	88,127,571	99.74%	145,700
2000-01	90,713,545	90,350,691	99.60%	186,750
2001-02	94,440,292	94,173,814	99.71%	46,127
2002-03	96,997,001	95,627,720	98.59%	-
2003-04	101,260,365	100,522,671	99.27%	384,504
2004-05	105,135,654	104,664,614	99.55%	69,327
2005-06	109,010,244	108,247,172	99.30%	112,000
20006-07	113,192,439	112,230,303	99.15%	420,713

(1) Includes all taxing governments within Woodbury County for which Woodbury County serves as an agent for tax collections.

· · · · · · · · · · · · · · · · · · ·	Total Collections		Delinquent	Total Woodbury
Total	as Percent	Outstanding	as Percent	County-Only
Tax	of Current	Delinquent	of Current	Property Tax
Collections	Levy	Taxes	Levy	Collections
82,569,512	100.11%	154,475	0.19%	16,399,643
83,248,253	97.89%	338,460	0.40%	16,470,609
88,273,272	99.90%	143,675	0.16%	16,619,206
90,537,441	99.81%	123,737	0.14%	16,903,369
94,219,941	99.76%	180,465	0.19%	18,852,434
95,627,720	98.59%	549,359	0.57%	19,302,914
100,907,175	99.65%	504,145	0.50%	20,583,477
104,733,941	99.62%	601,810	0.57%	22,261,009
108,359,172	99.40%	601,810	0.55%	24,245,709
112,651,016	99.52%	570,695	0.50%	24,356,605



COUNTY OF WOODBURY, IOWA Ratios of General Bonded Debt Outstanding Last Ten Fiscal Years

.

.

	General Obligation		Percent			
	Bonded Debt		Debt to		Debt	Percentage of
	Outstanding	Assessed	Assessed	Estimated	Per	Personal
Fiscal Year	(1)	Values	Value	Population	Capita	Income
1997-98	5,127,000	3,080,035,104	0.17%	102,580	49.98	4.05%
1998-99	4,276,028	3,526,276,526	0.12%	101,672	42.06	3.38%
1999-00	2,896,717	3,535,049,521	0.08%	101,672	28.49	1.53%
2000-01	1,275,397	3,686,496,283	0.03%	103,877	12.28	0.66%
2001-02	1,700,259	4,078,145,277	0.04%	103,877	16.37	0.88%
2002-03	2,026,116	3,987,300,079	0.05%	103,877	19.50	1.05%
2003-04	1,372,766	4,648,688,298	0.03%	103,877	13.22	0.71%
2004-05	1,840,000	4,396,307,645	0.04%	103,877	17.71	0.94%
2005-06	2,240,000	4,474,738,466	0.05%	102,605	21.82	1.15%
2006-07	1,680,000	4,799,207,557	0.04%	102,972	16.31	1.12%

(1) The fund balance of the debt service fund has been excluded due to the immateriality of such balances.

•

.

COUNTY OF WOODBURY, IOWA

Legal Debt margin Information

Last Ten Fiscal Years

	Fiscal Year							
		1998		1999		2000		2001
Assessed Value of Property (1)	\$ 3,2	68,169,892	\$	3,802,214,330	\$3	3,797,877,935	\$:	3,957,807,745
Debt limit, 5% of Assessed Value (Statutory Limitation)	1	63,408,495		190,110,717		189,893,897		197,890,387
Amount of Debt Applicable to Limit								
General Obligation Bonds Less: Resources Restricted to		5,127,000		4,276,028		2,475,000		1,275,395
Paying Principal		(405,189)		(273,825)		(82,348)		(126,377)
Total net debt applicable to limit		4,721,811		4,002,203		2,392,652		1,149,018
Legal Debt Margin	\$ 15	58,68 <u>6,684</u>	\$	186,108,514	\$	187,501,245	\$	196,741,369
Total net debt applicable to the limit as a percentage of debt limit		2.89%		2.11%		1.26%		0.58%

(1) Includes tax increment values

			Fisca	I Year		
	2002	2003	2004	2005	2006	2007
\$4,	,078,145,277	\$ 4,280,551,179	\$ 4,308,119,134	\$ 4,396,307,645	\$ 4,474,738,466	\$ 4,799,207,557
	203,907,264	214,027,559	215,405,957	219,815,382	223,736,923	239,960,378
	1,700,259	2,026,116	1,280,000	1,840,000	2,240,000	1,680,000
	(135,461)	(97,454)	(224,409)	(227,109)	(251,039)	(260,403)
	1,564,798	1,928,662	1,055,591	1,612,891	1,988,961	1,419,597
\$ 2	202,342,466	\$ 212,098,897	\$ 214,350,366	\$ 218,202,491	\$ 221,747,962	\$ 238,540,781
	0.77%	0.90%	0.49%	0.73%	0.89%	0.59%

COUNTY OF WOODBURY, IOWA Demographic and Economic Statistics Last Ten Fiscal Years

			Per Capita		
	Estimated	Personal Income b	Personal	School	Unemployment
Year	Population	(in thousands)	Income a	Enroliment	Rate c
1997-98	102,580	\$ 1,265,734	\$ 12,339	23,320	2.6%
1998-99	101,672	1,265,734	12,339	23,262	2.7%
1999-00	101,437	1,893,423	18,666	23,144	2.8%
2000-01	103,877	1,938,968	18,666	23,175	2.9%
2001-02	103,877	1,938,968	18,666	23,210	3.1%
2002-03	103,331	1,928,776	18,666	22,978	3.7%
2003-04	103,877	1,928,776	18,666	23,315	5.4%
2004-05	103,877	1,967,846	18,944	23,235	4.5%
2005-06	102,605	1,943,749	18,944	23,789	3.7%
2006-07	102,972	2,148,923	20,869	22,655	3.7%

Notes:

a - City of Sioux City Comprehensive Plan Publication "My Home, Our Neighborhood, Everybody's Hometown" for years 1997-2004; Iowa Workforce Development Website years 2005-2007

b - Computation of per capita personal income multiplied by population

c - Iowa Workforce Development Website

COUNTY OF WOODBURY, IOWA Principal Employers Current Year (1)

		2007	
			% of Total City
Employer	Employees	Rank	Employment
Tyson Fresh Meats	3,850	1	9.14%
Mercy Medical Center	2,000	2	4.75%
Gateway	1,645	3	3.91%
Sioux City Schools	1,500	4	3.56%
St. Lukes Hospital	1,300	5	3.09%
John Morrell	1,300	6	3.09%
City of Sioux City	1,085	7	2.58%
Western Iowa Tech	706	8	1.68%
185th Iowa Air National	690	9	1.64%
Midamerican Energy	659	10	1.57%
		_	
Total Principal Employers	14,735	=	35.00%

Source: Iowa Department of Workforce Development

(1) - Comparative data for nine years ago not currently available.

.

COUNTY OF WOODBURY, IOWA Full-time Equivalent County Government Employees by Function Last Two Fiscal Years (1)

	Fiscal	í ear
Function/Program	2006	2007
Public safety and legal services	133	142
Physical health and social services	34	36
Mental health	12	12
County environment and education	40	52
Roads and transportation	59	58
Government services to residents	37	20
Administration	33	48
Total	348	368

Note: A full-time employee is scheduled to work 261 days per year (365 minus two days off per week). At eight hours per day, 2,088 hours are scheduled per year (including vacation and sick leave). Full-time-equivalent employment is calculated by dividing total labor hours by 2,088.

(1) - The information for years prior to 2006 is not readily available.

COUNTY OF WOODBURY, IOWA Operating Indicators by Function Last Two Fiscal Years (1)

	Fiscal Ye	ear
Function/Program	2006	2007
Public safety and legal services		
Jail bookings	8,949	9,054
Average daily population	242	231
Mental health		
Center days of care	*	*
County environment and education		
Camping nights	34,250	34,633
Roads and transportation		
Miles of secondary roads mainitained:		
County	1,349	1,349
State	108	108

(1) - The information for years prior to 2006 is not readily available.

* - The information is not readily available.

COUNTY OF WOODBURY, IOWA Capital Asset Statistics by Function Last Two Fiscal Years (1)

	Fiscal Year		
Function/Program	2006	2007	
Public safety and legal services			
Correction facility capacities	238	238	
County environment and education			
Number of county parks	20	20	
Park Acreage:			
Developed	700	738	
Undeveloped	4,492	4,665	
County golf courses	-	-	
Ice arenas	-	-	
Nature center	1	1	
Roads and transportation			
Miles of county roads	1,400	1,343	
Traffic signals	-	-	
Bridges	308	308	

(1) - The information for years prior to 2006 is not readily available.

Single Audit

COUNTY OF WOODBURY, IOWA SCHEDULE OF EXPENDITURES OF FEDERAL AWARDS (CASH BASIS) Year Ended June 30, 2007

Federal Grantor Pass-Through Grantor/Program Title	Federal CFDA Number	Identifying	Federal Expenditures
U.S. Department of Agriculture:			
Direct:	40.004	00 0444 0 44	
Watershed Protection and Flood Prevention	10.904	69-8114-9-11	\$ 165,466
Passed through the Iowa Department of Human Services: Food Stamp Program	10.561		62,067
Passed through the Iowa Department of Natural Resources: Soil and Water Conservation	10.902	06-19-F 06-7-F	83,226
U.S. Department of Justice: Direct:			
Bulletproof Vest Partnership Program	16.607		1,389
Local Law Enforcement Block Grant	16.592	2004-LB-BX-1196	22,273
Edward Byrne Memorial Justice Assistance Grant Program	16.738	2006-DJ-BX-0654	64,689
Passed through the Governor's Office of Drug Control Policy:			
Community Prosecution and Project Safe Neighborhoods	16.609	03S-ND03 06-ND03 06-PSNAG-ND03	2,767 7,997 8,559
Passed through the Governor's Alliance on Substance Abuse: Edward Byrne Memorial Justice Assistance Grant Program	16.738	06JAG/HS-A14	80,643 188,317
U.S. Department of Transportation, National Highway Safety Administration: Passed through the Iowa Dept of Transportation			
Highway Planning and Construction	20.205	STP-E-C097-(68)-8V-97 BROS-C097-(59)8J-97 BROS-C097-(70)8J-97 BROS-C097-(71)8J-97 BROS-C097-(72)8J-97	270,000 10,568 15,697 57,421 6,353
Passed through Iowa Department of Public Safety- Governor's Traffic Safety Division:			
State and Community Highway Safety	20.600	PAP 06-02 TASK 10 PAP 07-02 TASK 6	4,984 13,320
Safety Incentives to Prevent Operation of Motor Vehicles by Intoxicated Persons	20.605	PAP 06-163 TASK 73	18,286
		PAP 07-163 TASK 73	<u> </u>

COUNTY OF WOODBURY, IOWA SCHEDULE OF EXPENDITURES OF FEDERAL AWARDS (CASH BASIS)

Year Ended June 30, 2007

		Pass-through	
	Federa		
Federal Grantor	CFDA		Federal
Pass-Through Grantor/Program Title	Numbe		Expenditures
	Humbe		
U.S. Election Assistance Commission			
Passed through the Iowa Secretary of State Office			
Help America Vote Act Requirements Payments	90.401		179,118
U.S. Department of Health and Human Services:			
Passed through the Iowa Department of Human Services:			
Social Services Block Grant	93.667		530,652
Medical Assistance Program	93.778		109,858
State Children's Insurance Program	93.767		543
Social Services Block Grant	93.667		55,582
Temporary Assistance for Needy Families	93.558		84,556
Foster Care - Title IV-E	93.658		46,240
Refugee and Entrant Assistance	93.566		144
Adoption Assistance	93.659		9,401
Child Care Development Fund	93.596		18,775
Child Support Enforcement	93.563		1,659
Passed through the lowa Department of Public Health:			
National Bioterrorism Hospital Preparedness Program	93.889	5887EM196	7,129 864,539
			004,009
U.S. Department of Homeland Security:			
Passed through lowa Disaster Services Division:			
Emergency Management Performance Grants	97.042		33,040
Citizens Corps	97.053	2005-GE-T5-56	1,984
Passed through the lowa Homeland Security and			
Emergency Management Division:			
Disaster Grants - Public Assistance	97.036	193-U2KHN-00	83,483
Homeland Security Grant Program	97.067	2004-GE-T4-0046	132,627
Homeland Security Grant Program	97.067	2006-GE-T6-0065	23,422
Homeland Security Grant Program	97.067	FY2005-LETPP-LEIN1-01	198,216
Homeland Security Grant Program	97.067	FY2006-LETPP-LEIN1-01	57,390
State Homeland Security Program (SHSP)	97.073	2005-GE-T5-56	G 115
State nomeland Security Program (SHSP)	91.013	2000-90-10-00	<u> </u>
Total expenditure of federal awards			\$ 2,501,387
			φ 2,001,001

COUNTY OF WOODBURY, IOWA SCHEDULE OF EXPENDITURES OF FEDERAL AWARDS (CASH BASIS) Year Ended June 30, 2007

<u>,</u>		Pass-through	
	Federal	Grantor's	
Federal Grantor	CFDA	Identifying	Federal
Pass-Through Grantor/Program Title	Number	Number	Expenditures
Component Unit			
U.S. Department of Agriculture:			
Passed through the Iowa Department of Health:			
Special Supplemental Nutrition Program for		50004040	A 157.040
Women, Infants, and Children	10.557	5886A049 5887A049	
		5007A049	358,364 516,276
U.S. Department of Housing and Urban Development			010,210
Passed through the Iowa Department of			
Economic Development:			
Community Development Block Grants	14.218		10,000
U.S. Department of Human Services:			
Passed through the Iowa Department of Health:			
Project Grants and Cooperative Agreements for			
Tuberculosis Control Programs	93.116	MOU2006-TB11	6,040
		MOU2007-TB04	7,010
Childhood Lead Poisoning Prevention Projects	93.197		52,188
Immunization Grants	93.268	5886 415	31,424
	00.200	58871415	21,051
Centers for Disease Control and Prevention-			
Investigations and Technical Assistance	93.283	5887NB24	44,940
	0000	5886BT09	250,197
			155,657
		5886BT03	104,979
		5887BT03	183,340
		5887WW15	16,905
		5886HWG14	21,654
		5887HWG14	132,272
Temporary Assistance for Needy Families	93.558	04-073	75,000
HIV Prevention Activities - Health Department Based	93.940	5886AP15	18,869
		5886AP11	6,509
Adolescent Family Life - Demonstration Grants	93.995	6APHPA002027-05-00	40,262
· · · · · · · · · · · · · · · · · · ·			1,168,297
Total Expenditures of Federal Awards (Component Unit)		\$ 1,694,573
	1		

COUNTY OF WOODBURY, IOWA SCHEDULE OF EXPENDITURES OF FEDERAL AWARDS (CASH BASIS) – (Continued) Year Ended June 30, 2007

NOTES TO SCHEDULE OF EXPENDITURES OF FEDERAL AWARDS

Note 1 - Basis of Presentation

The accompanying schedule of expenditures of federal awards includes the federal grant activity of Woodbury County and its discretely presented component unit and is presented on the cash basis of accounting. The information in this schedule is presented in accordance with the requirements of OMB Circular A-133, *Audits of States, Local Governments, and Non-Profit Organizations*. Therefore, some amounts presented in this schedule may differ from amounts presented in, or used in the preparation of, the financial statements.

COUNTY OF WOODBURY, IOWA Schedule of Findings and Questioned Costs Year Ended June 30, 2007

Part I: Summary of the Independent Auditor's Results

- (a) An unqualified opinion was issued on the financial statements.
- (b) Significant deficiencies in internal control over financial reporting were disclosed by the audit of the financial statements, including material weaknesses.
- (c) The audit did not disclose any noncompliance which is material to the financial statements.
- (d) The audit did not disclose any significant deficiencies in internal control over major programs.
- (e) An unqualified opinion was issued on compliance with requirements applicable to each major program.
- (f) The audit disclosed no findings which were required to be reported in accordance with Office of Management and Budget Circular A-133, Section .510(a).
- (g) The dollar threshold used to distinguish between Type A and Type B programs was \$300,000.
- (h) The County of Woodbury, Iowa, did not qualify as a low-risk auditee.
- (i) The major programs identified on the Schedule of Expenditures of Federal Awards include:

<u>CFDA #</u>	Program Name
93.283	Centers for Disease Control and Prevention -
	Investigations and Technical Assistance
10.557	Special Supplemental Nutrition Program for
	Women, Infants, and Children (WIC)
93.667	Social Services Block Grant
97.067	Homeland Security Grant Program
20.205	Highway Planning and Construction

Part II: Findings Related to the Financial Statements Reported in Accordance with Government Auditing Standards - None

REPORTABLE CONDITIONS:

II-A-07: Computer System

<u>Observation</u>: The Auditor and Treasurer's Offices operate on two separate financial software systems. The dual system requires additional data entry because the systems are not integrated. The receipts as recorded in the Treasurer's office must be entered manually by the auditor to facilitate financial reporting. In addition, the Assessor's office uses a different property tax and valuation software than the Auditor/Treasurer's offices. Each time a transaction or piece of information is handled manually the likelihood of an error is increased.

<u>Recommendation</u> – The County should consider converting to one software package for both financial reporting and property tax valuations. The potential for error with multiple systems should be eliminated and great efficiencies achieved.

<u>Response and Corrective Action Plan</u> – The County is aware of the issue and has put into place procedures to minimize the risks that errors could occur. Due to political pressures one uniform software package is not feasible at this time.

Conclusion - Response accepted.

COUNTY OF WOODBURY, IOWA Schedule of Findings and Questioned Costs Year Ended June 30, 2007

II-B-07: Financial Reporting

<u>Observation</u> – During the audit, we identified material amounts of receivables, payables and capital asset additions not recorded in the County's financial statements. Adjustments were subsequently made by the County to properly included these amounts in the financial statements.

<u>Recommendation</u> – The County should implement procedures to ensure all receivables, payables and capital asset additions are identified and included in the County's financial statements.

<u>Response</u> – We will double check these in the future to avoid missing any receivables, payables or capital asset transactions.

Conclusion – Response accepted

II-C-07: Record of Accounts

<u>Observation</u> – The Auditor's office maintains all accounting records for the County, including the general ledger. However, trial balances for the preparation of the financial statements are prepared on a cash basis outside of the general ledger system with adjusting entries done for year-end accruals. The accrual basis trial balances are not supported by the amounts in the general ledger.

<u>Recommendation</u> – For better accountability, financial and budgetary control, the financial activity and balances of all accruals should be recorded in the County's general ledger.

<u>Response</u> – The County is reviewing procedures to solve this issue however with limited personnel it may take significant time to ensure the general ledger is reconciled properly.

<u>Conclusion</u> – Response accepted

II-D-07: Assessed Valuations

<u>Observation</u> – An incorrect valuation report was sent to the State causing property tax rates to be calculated in error in a particular taxing district. The result was that taxpayers in that district were overcharged and the District received additional of property tax revenue in error.

<u>Recommendation</u> – Procedures should be in place to ensure that accurate valuation information is provided to the State.

<u>Response</u>- The County has initiated the process of correcting this error and refunding the taxes received in error. The County is aware that with separate valuation software systems, controls must be in place to ensure that the correct amounts are being used to calculate taxes. Remedies to avoid this problem are being implemented at this time.

Conclusion - Response accepted

COUNTY OF WOODBURY, IOWA Schedule of Findings and Questioned Costs Year Ended June 30, 2007

Part III: Findings Related to Federal Expenditures - None.

Part IV: Other Findings Related to Required Statutory Reporting

IV-A-07 Certified Budget – Disbursements for the year ended June 30, 2007, exceeded the amounts budgeted in the mental health and capital projects functions.

<u>Recommendation</u> – The budget should have been amended in accordance with Chapter 331.435 of the Code of Iowa before disbursements were allowed to exceed the budget.

<u>Response</u> – We will amend the budget when required in the future.

Conclusion - Response accepted.

- IV-B-07 <u>Questionable Expenses</u> We noted no expenditures that we believe may constitute unlawful expenditures from public funds as defined in an Attorney General's opinion dated April 25, 1979.
- IV-C-07 <u>Travel Expenses</u> No expenditures of County money for travel expenses of spouses of County officials or employees were noted.
- IV-D-07 <u>Business Transactions</u> There were no business transactions between the County and County officials and/or employees during the year ended June 30, 2007
- **IV-E-07** <u>Bond Coverage</u> Surety bond coverage of County officials and employees is in accordance with statutory provisions.
- **IV-F-07** <u>Board Minutes</u> Interfund transfers were not approved in the minutes of the County in accordance with Chapter 331.432 of the Code of Iowa.

<u>Recommendation</u> – The County should document the approval of interfund transfers in the minutes of the Board of Supervisors of the County in accordance with Chapter 331.432 of the Code of Iowa

<u>Response</u> – The County will ensure that approval of interfund transfers will be documented in the minutes of the Board of Supervisors of the County.


Conclusion – Response accepted.

Part IV: Other Findings Related to Required Statutory Reporting - (Continued)

- IV-G-07 County Extension Office The County Extension Office is operated under the authority of Chapter 176A of the Code of Iowa and serves as an agency of the State of Iowa. This fund is administered by an extension council separate and distinct from the County operations and, consequently, is not included in these financial statements. Disbursements during the year ended June 30, 2007 for the County Extension Office did not exceed the amount budgeted.
- **IV-H-07** Resource Enhancement and Protection Certification The County properly dedicated property tax revenue to conservation purposes as required by Chapter 455A.19(1)(b) of the Code of Iowa in order to receive the additional REAP funds allocated in accordance with subsections (b)(2) and (b)(3).
- IV-I-07 Deposits and Investments No instances of non-compliance with the deposit and investment provisions of Chapter 12B and 12C of the Code of Iowa and the County's investment policy were noted.

COUNTY OF WOODBURY, IOWA Schedule of Prior Year Findings and Questioned Costs Year Ended June 30, 2007

There were no prior year findings related to Federal Expenditures.





INDEPENDENT AUDITORS' REPORT ON COMPLIANCE WITH REQUIREMENTS APPLICABLE TO EACH MAJOR PROGRAM AND INTERNAL CONTROL OVER COMPLIANCE IN ACCORDANCE WITH OMB CIRCULAR A-133

To the Board of Supervisors Woodbury County, Iowa:

Compliance:

We have audited the compliance of WOODBURY COUNTY, IOWA (the County) and its discretely presented component unit with the types of compliance requirements described in the U.S. Office of Management and Budget (OMB) Circular A-133 Compliance Supplement that are applicable to each of its major federal programs for the year ended June 30, 2007. Woodbury County, Iowa and its discretely presented component unit's major federal programs are identified in Part I of the accompanying Schedule of Findings and Questioned Costs. Compliance with the requirements of laws, regulations, contracts and grant agreements applicable to each of its major federal programs is the responsibility of the County's, management. Our responsibility is to express an opinion on the County's compliance based on our audit.

We conducted our audit of compliance in accordance with U.S. generally accepted auditing standards, the standards applicable to financial audits contained in *Government Auditing Standards*, issued by the Comptroller General of the United States, and OMB Circular A-133, *Audits of States, Local Governments, and Non-Profit Organizations*. Those standards and OMB Circular A-133 require that we plan and perform the audit to obtain reasonable assurance about whether noncompliance with the types of compliance requirements referred to above that could have a direct and material effect on a major federal program occurred. An audit includes examining, on a test basis, evidence about the County's, compliance with those requirements and performing such other procedures as we considered necessary in the circumstances. We believe that our audit provides a reasonable basis for our opinion. Our audit does not provide a legal determination of the County's compliance with those requirements.

In our opinion, the County and its discretely presented component unit complied, in all material respects, with the requirements referred to above that are applicable to each of its major federal programs for the year ended June 30, 2007.

Internal Control Over Compliance:

The management of the County is responsible for establishing and maintaining effective internal control over compliance with requirements of laws, regulations, contracts and grants applicable to federal programs. In planning and performing our audit, we considered the County's internal control over compliance with requirements that could have a direct and material effect on a major federal program in order to determine our auditing procedures for the purpose of expressing our opinion on compliance, but not for the purpose of expressing an opinion on the effectiveness of internal control over compliance. Accordingly, we do not express an opinion on the effectiveness of Woodbury County, Iowa's internal control over compliance.

A control deficiency in an entity's internal control over compliance exists when the design or operation of a control does not allow management or employees, in the normal course of performing their assigned functions, to prevent or detect noncompliance with a type of compliance requirement of a federal program on a timely basis. A *significant deficiency* is a control deficiency, or combination of control deficiencies, that adversely effects the entity's ability to administer a federal program such that there is more than a remote likelihood that noncompliance with a type of compliance requirement of a federal program that is more than inconsequential will not be prevented or detected by the entity's internal control.

A material weakness is a significant deficiency, or combination of significant deficiencies, that results in more than a remote likelihood that material noncompliance with a type of compliance requirement of a federal program will not be prevented or detected by the entity's internal control.

Our consideration of internal control over compliance was for the limited purpose described in the first paragraph of this section and would not necessarily identify all deficiencies in internal control that might be significant deficiencies or material weaknesses. We did not identify any deficiencies in internal control over compliance that we consider to be material weaknesses, as defined above.

This report, a public record by law, is intended solely for the information and use of the officials, employees, and citizens of Woodbury County and other parties to whom Woodbury County may report, including federal awarding agencies and pass-through entities. This report is not intended to be and should not be used by anyone other than those specified parties.

Williams & Company, P.C. **Certified Public Accountants**

Sioux City, Iowa December 18, 2007



Suite 700 Terra Centre 600 Fourth Street P.O. Box 298 Sioux City, IA 51102-0298 Phone (712) 252-5337

INDEPENDENT AUDITORS' REPORT ON COMPLIANCE AND ON INTERNAL CONTROL OVER FINANCIAL REPORTING BASED ON AN AUDIT OF FINANCIAL STATEMENTS PERFORMED IN ACCORDANCE WITH GOVERNMENT AUDITING STANDARDS

To the Board of Supervisors Woodbury County, Iowa

We have audited the accompanying financial statements of the governmental activities, each major fund, and the aggregate remaining fund information of WOODBURY COUNTY, IOWA and its discretely presented component unit as of and for the year ended June 30, 2007, which collectively comprise the County's basic financial statements listed in the table of contents and have issued our report thereon dated December 18, 2007. We conducted our audit in accordance with U.S generally accepted auditing standards and the standards applicable to financial audits contained in *Government Auditing Standards*, issued by the Comptroller General of the United States.

Compliance:

As part of obtaining reasonable assurance about whether Woodbury County, Iowa's financial statements are free of material misstatement, we performed tests of its compliance with certain provisions of laws, regulations, contracts, and grant agreements, noncompliance with which could have a direct and material effect on the determination of financial statement amounts. However, providing an opinion on compliance with those provisions was not an objective of our audit and, accordingly, we do not express such an opinion. The results of our tests disclosed no instances of noncompliance or other matters that are required to be reported under *Government Auditing Standards*.

Comments involving statutory and other legal matters about the County's operations for the year ended June 30, 2007 are based exclusively on knowledge obtained from procedures performed during our audit of the basic financial statements of the County. Since our audit was based on tests and samples, not all transactions that might have had an impact on the comments were necessarily audited. The comments involving statutory and other legal matters are not intended to constitute legal interpretations of those statutes. Prior year statutory comments have all been resolved.

Internal Control Over Financial Reporting:

In planning and performing our audit, we considered the Woodbury County, lowa's internal control over financial reporting as a basis for designing our auditing procedures for the purpose of expressing our opinions on the financial statements, but not for the purpose of expressing an opinion on the effectiveness of Woodbury County, lowa's internal control over financial reporting. Accordingly, we do not express an opinion on the effectiveness of the Woodbury County, lowa's internal control over financial reporting.

Our consideration of internal control over financial reporting was for the limited purpose described in the preceding paragraph and would not necessarily identify all deficiencies in internal control over financial reporting that might be significant deficiencies or material weaknesses. However, as discussed below, we identified certain deficiencies in internal control over financial reporting that we consider to be significant deficiencies and material weaknesses.

A control deficiency exists when the design or operation of the control does not allow management or employees, in the normal course of performing their assigned functions, to prevent or detect misstatements on a timely basis. A significant deficiency is a control deficiency, or combination of control deficiencies, that adversely effects the Woodbury County, Iowa's ability to initiate, authorize, record, process, or report financial data reliably in accordance with U.S. generally accepted accounting principles such that there is more than a remote likelihood a misstatement of the Woodbury County, Iowa's financial statements that is more than inconsequential will not be prevented or detected by the Woodbury County, Iowa's internal control. We consider the deficiencies in internal control described in the accompanying Schedule of Findings and Questioned Costs as item II-A-07 through II-D-07 to be a significant deficiencies in internal control over financial reporting.

A material weakness is a significant deficiency, or combination of significant deficiencies that results in more than a remote likelihood a material misstatement of the financial statements will not be prevented or detected by the Woodbury County, Iowa's internal control.

Our consideration of the internal control over financial reporting was for the limited purpose described in the first paragraph of this section and would not necessarily identify all deficiencies in the internal control that might be significant deficiencies and, accordingly, would not necessarily disclose all significant deficiencies that are also considered to be material weaknesses. However, we believe the significant deficiencies described above are material weaknesses.

Woodbury County, Iowa's response to the findings identified in our audit is described in the accompanying Schedule of Findings and Questioned Costs. While we have expressed our conclusions on the County's response, we did not audit the Woodbury County, Iowa's response and, accordingly, we express no opinion on it.

This report, a public record by law, is intended solely for the information and use of the officials, employees, and citizens of Woodbury County and other parties to whom Woodbury County may report including federal awarding agencies and pass-through entities. This report is not intended to be and should not be used by anyone other than those specified parties.

We would like to acknowledge the many courtesies and assistance extended to us by personnel of Woodbury County during the course of our audit. Should you have any questions concerning any of the above matters we would be pleased to discuss them with you at your convenience.

Williams + Company, P.C. Certified Public Accountants

Sioux City, Iowa December 18, 2007